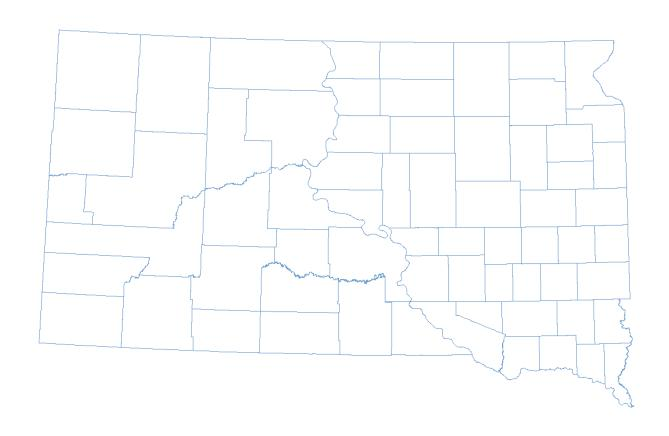
SOUTH DAKOTA 2020 REPORT OF INDUCED ABORTIONS



South Dakota Department of Health
Office of Health Statistics
June 29, 2021



South Dakota 2020 Report of Induced Abortions

South Dakota Department of Health
Office of Health Statistics
615 E 4th Street
Pierre, SD 57501

Table of Contents

South Dakota Induced Abortions, 2020 Introduction	1
List of Tables	
Table 1: Induced Abortions Occurring in South Dakota by Resident State and Age, 2020	
Table 2: South Dakota Resident Induced Abortions Occurring in South Dakota by Resident County,	,
2020	1
Table 3: South Dakota Resident Induced Abortions Occurring in South Dakota by Resident City,	
2020	
Table 4: Induced Abortions Occurring in South Dakota by Residence and Age, 2020	
Table 5: Induced Abortions Occurring in South Dakota by Age and Race, 2020	
Table 6: Induced Abortions Occurring in South Dakota by Education and Marital Status, 2020	3
Table 7: Induced Abortions Occurring in South Dakota by Payment and Insurance Coverage Type,	
2020	4
Table 8: Induced Abortions Occurring in South Dakota by Fetal Abnormality, 2020	9
Table 9: Induced Abortions Occurring in South Dakota by Method of Disposal, 2020	9
Table 10: Induced Abortions Occurring in South Dakota by Any Additional Procedures Used,	
2020	10
Table 11: Induced Abortions Occurring in South Dakota by Reason for Abortion, 2016-2020	11
List of Figures	
Figure 1: Induced Abortions Occurring in South Dakota by Ethnicity, 2020	3
Figure 2: Percent of Induced Abortions Occurring in South Dakota by Fee Collected for Abortion,	
2016-2020	4
Figure 3: Percent of Induced Abortions Occurring in South Dakota by the Number of Pregnant Mo	ther's
Children Who Are Now Living, 2016-2020	5
Figure 4: Percent of Induced Abortions Occurring in South Dakota by Previous Spontaneous	
Terminations, 2016-2020	5
Figure 5: Induced Abortions Occurring in South Dakota by Previous Induced Abortions, 2016-2020) 6
Figure 6: Induced Abortions Occurring in South Dakota by Month of Abortion, 2020	7
Figure 7: Induced Abortions Occurring in South Dakota by Number of Weeks Since Last Normal	
Menses Began, 2020	7
Figure 8: Induced Abortions Occurring in South Dakota by Approximate Gestational Age,	
2016-2020	8

Figure 9: Induced Abortions Occurring in South Dakota by Weight of Fetus, 2020	
Figure 10: Induced Abortions Occurring in South Dakota by Primary Procedure Used, 2020	
Figure 11: Induced Abortions Occurring in South Dakota by Type of Anesthetic Used, 2020 10	
Figure 12: Induced Abortions Occurring in South Dakota by Physician's Specialty, 2020	
Appendix A: Forms	

Induced Abortion

According to South Dakota Codified Law chapter 34-23A, physicians are required to submit to the Department of Health the Report of Induced Abortion Form, a Voluntary and Informed Consent Form for all abortions, and a Parental Notice Form where applicable. The forms are provided at the end of the report.

An Overview: 2020	
Total Induced Abortions Performed in South Dakota	125
Total Induced Abortions Performed in South Dakota on South Dakota Residents	106

Patient Information

There were 125 abortions performed in South Dakota in 2020. Of the 125 abortions performed in South Dakota, 106 (85%) were performed on South Dakota

residents. Table 1, below, provides the residence and age breakdown for the abortions performed in South Dakota.

Table 1
Induced Abortions Occurring in South Dakota by State
of Residence and Age, 2020

		Age					
	Total	0-17	18-19	20-24	25-29	30-34	35+
Number	125	3	6	38	37	28	13
Percent	100	2.4	4.8	30.4	29.6	22.4	10.4
State of Residence							
South Dakota	106	3	5	29	34	23	12
lowa	11	0	1	5	2	2	1
Other	8	0	0	4	1	3	0

Source: South Dakota Department of Health, Office of Health Statistics

Table 2, below, shows the breakdown of abortions by county of residence and Table 3, on the next page, shows the breakdown of abortions by city of residence for 2020.

NOTE: To protect the privacy of the pregnant mother, only counties or cities with at least 10 events are included in each table.

Table 2
South Dakota Resident Induced Abortions Occurring in South Dakota
by Resident County, 2020

County	Induced Abortions	County	Induced Abortions
Minnehaha	55	Lincoln	15

Table 3
South Dakota Resident Induced Abortions Occurring in South Dakota by Resident City, 2020

Resident City	Number
Sioux Falls	59

Source: South Dakota Department of Health, Office of Health Statistics

Table 70, below, indicates that pregnant mothers in the 20-24 and 25-29 age groups comprised the largest percentage of the induced abortions occurring in South Dakota. This is also true for induced abortions occurring in South Dakota to South Dakota residents.

Table 4
Induced Abortions Occurring in South Dakota by Residence and Age, 2020

Mothers'	Occurring in	Occurring in South Dakota		a Residents
Age	Number	Percent	Number	Percent
0-17	3	2.4	3	2.8
18-19	6	4.8	5	4.7
20-24	38	30.4	29	27.4
25-29	37	29.6	34	32.1
30-34	28	22.4	23	21.7
35-39	9	7.2	8	7.5
40+	4	3.2	4	3.8
Total	125	100	106	100

Source: South Dakota Department of Health, Office of Health Statistics

Table 5, below, indicates that of the abortions that occurred in South Dakota, 65.0 percent were white, non-Hispanic, 13.0 percent were black, non-Hispanic, 11.4

percent were American Indian, non-Hispanic, 4.1 percent were Asian, non-Hispanic, and 3.3 percent were Hispanic.

Table 5 Induced Abortions Occurring in South Dakota by Age and Race, 2020

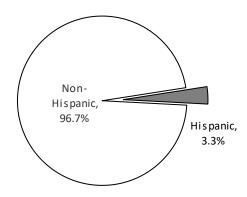
		Mothers' Race					
Age	White, non- Hispanic	Black, non- Hispanic	American Indian, non- Hispanic	Asian, non- Hispanic	Hispanic	Multi-race, non- Hispanic	
Number	80	16	14	5	4	4	
Percent	65.0	13.0	11.4	4.1	3.3	3.3	
0-17	1	0	2	0	0	0	
18-19	4	0	0	1	1	0	
20-24	21	7	5	1	2	2	
25-29	26	4	3	1	0	2	
30-34	19	4	3	1	1	0	
35-39	7	1	0	0	0	0	
40 +	2	0	1	1	0	0	

Source: South Dakota Department of Health, Office of Health Statistics Note: Failure of races to add to the total is due to unknown races.

Figure 1, to the right, illustrates that most of the pregnant mothers, 96.7 percent, were non-Hispanic. South Dakota's population consists of 4.6 percent Hispanic women age 15 to 44 based on the 2019 U.S. Census estimates.

Table 6, below, shows the education and marital status of the pregnant mothers. Considering marital status, 85.6 percent of the 125 pregnant mothers who received induced abortions in South Dakota were not married.

Figure 1
Induced Abortions Occurring in South
Dakota by Ethnicity, 2020



Source: South Dakota Department of Health, Office of Health Statistics

Table 6
Induced Abortions Occurring in South Dakota by Education and Marital Status, 2020

	Marital Status					
	Total		Single		Married	
	Number %		Number	%	Number	%
Education of Mother	125	100	107	85.6	18	14.4
High School Graduate or Less	56	100	51	91.1	5	8.9
Some College, but No Degree	32	100	27	84.4	5	15.6
Vo-Tech, Teacher's Certificate, Associate Degree/Bachelor's Degree/Master's Degree/Doctorate	36	100	29	80.6	7	19.4

Note: Failure to add to total is due to unknown education.

Source: South Dakota Department of Health, Office of Health Statistics

Payment Information

The Report of Induced Abortion Form asks questions about how much the abortion cost and who paid for the abortion. Table 7, on the next page, indicates that in 2020, 84.8 percent of all abortions performed in South Dakota were self-pay while 12.8 percent were paid by private insurance and 2.4

percent were paid by public health plans. Of the 16 abortions paid by private insurance or a public health plan, 13 were paid by a fee-for-service insurance company, and 3 were paid by a managed care insurance company.

Table 7
Induced Abortions Occurring in South Dakota by
Payment and Insurance Coverage Type, 2020

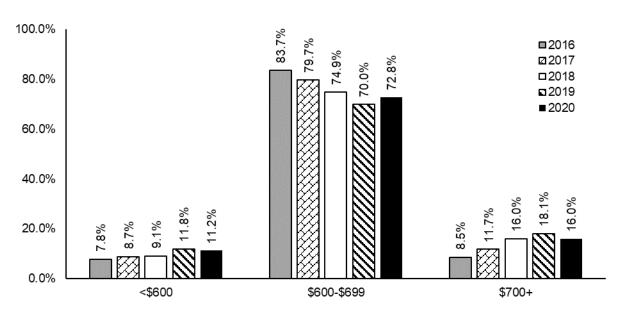
Payment Source	Total	Fee-for-service Insurance Co.	Managed Care Company	No Insurance Used
Private Insurance	16	13	3	0
Public Health Plan	3	0	3	0
Self Pay	106	0	0	106
Total	125	13	6	106

Source: South Dakota Department of Health, Office of Health Statistics

In 2020, the majority of abortions, 72.8 percent, cost between \$600 and \$699.

Figure 2, below, displays a comparison of the fees for abortions for each year from 2016 to 2020.

Figure 2
Percent of Induced Abortions Occurring in South Dakota by Fee Collected for Abortion, 2016-2020



Fee Collected for Abortion

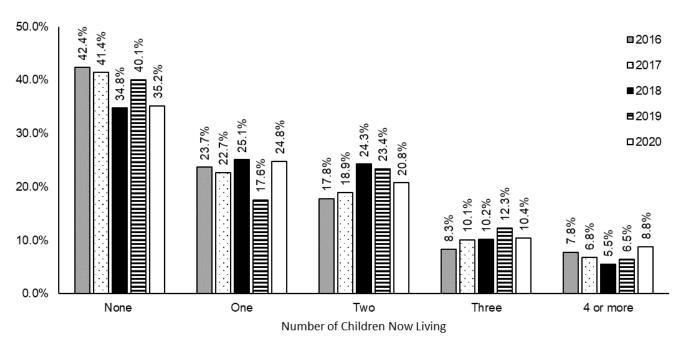
Source: South Dakota Department of Health, Office of Health Statistics

Previous Pregnancies

The Report of Induced Abortion Form also includes a series of questions about previous pregnancies. Figure 3, on the next page, illustrates the number of children now living reported by the pregnant mothers who received abortions in South Dakota for the past five years.

Of the pregnant mothers reporting in 2020, 35.2 percent reported having no living children. Less than two percent had one or more live births that are now deceased.

Figure 3
Percent of Induced Abortions Occurring in South Dakota by the Number of Pregnant Mother's Children Who are Now Living, 2016-2020



Source: South Dakota Department of Health, Office of Health Statistics

Figure 4, below, indicates that 25.6 percent of pregnant mothers had a spontaneous termination in the past. For this report, a spontaneous termination is defined as a termination in which the process starts of its

own accord through natural causes. The majority of pregnant mothers, 74.4 percent, who obtained induced abortions in 2020 reported they had never had a spontaneous termination.

Figure 4
Percent of Induced Abortions Occurring in South Dakota by Previous Spontaneous
Terminations, 2016-2020

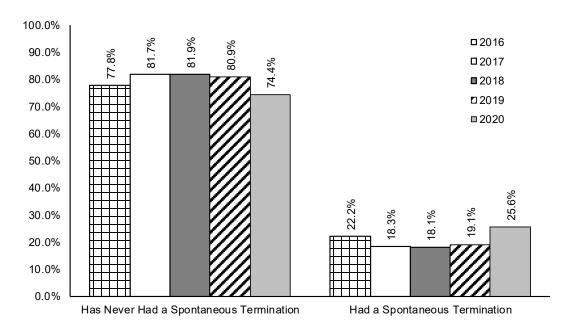
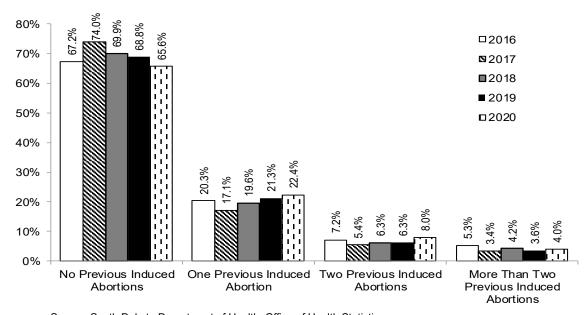


Figure 5, below, illustrates the number of previous induced abortions reported by the pregnant mother. An induced abortion is statutorily defined as the use of any means to intentionally terminate the pregnancy of a

patient known to be pregnant with knowledge that the termination with those means will, with reasonable likelihood, cause the death of the fetus.

Figure 5
Induced Abortions Occurring in South Dakota by Previous Induced Abortions, 2016-2020



Source: South Dakota Department of Health, Office of Health Statistics

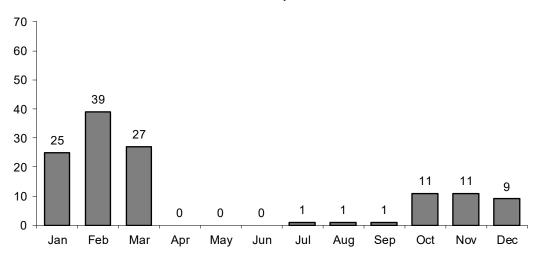
As seen in Figure 5, above, the majority of pregnant mothers, 65.6 percent, reported that they had no previous induced abortions. In 2020, 22.4 percent had obtained one previous induced abortion and 12.0 percent had obtained more than one previous induced abortion.

Medical Information

The Report of Induced Abortion Form also asked a series of questions aimed at obtaining medical information. Figure 6, on the next page, lists the number of induced abortions performed in South Dakota during 2020 by month of occurrence. The fewest numbers of abortions were performed in July, August, and September while the greatest occurred in February.

Figure 6
Induced Abortions Occurring in South Dakota by Month of Abortion, 2020

Patients by month



Source: South Dakota Department of Health, Office of Health Statistics

Figure 7, below, shows the number of weeks between the date the last normal menses began and the abortion date. Most

of the pregnant women, 85, reported that their last normal menses began within 10 weeks prior to the induced abortion date.

Figure 7
Induced Abortions Occurring in South Dakota
by Number of Weeks Since Last Normal Menses Began, 2020

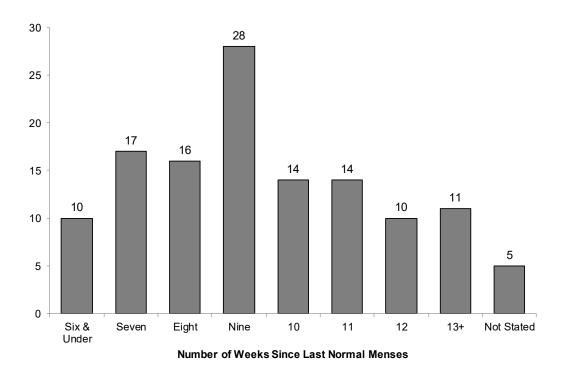
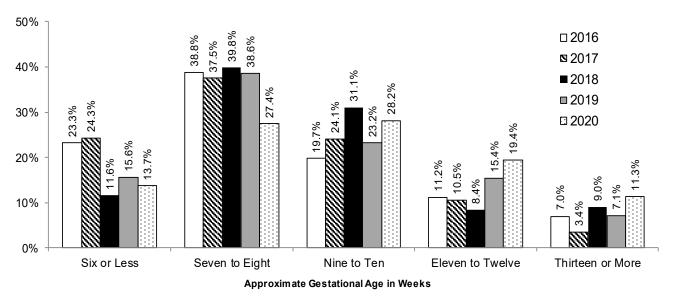


Figure 8, below, shows the number of induced abortions occurring in South Dakota from 2016 to 2020 by the clinical estimated weeks of gestation.

The largest percentage of pregnant mothers in 2020, 28.2 percent, received abortions at nine to ten weeks of estimated gestation.

Figure 8 Induced Abortions Occurring in South Dakota by Approximate Gestational Age, 2016-2020

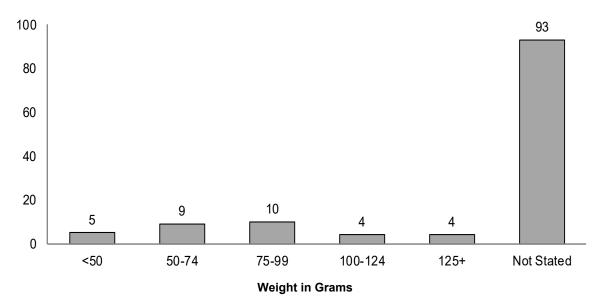


Source: South Dakota Department of Health, Office of Health Statistics

Figure 9, below, lists the number of induced abortions occurring in South Dakota by the weight of the fetus. The category with the largest number of occurrences was the 75

to 99-gram category with 10 induced abortions. That is equivalent to approximately 2.6 to 3.5 ounces.

Figure 9
Induced Abortions Occurring in South Dakota by Weight of Fetus, 2020



Note: One gram equals approximately 0.0353 ounces or one ounce equals approximately 28.3 grams. Source: South Dakota Department of Health, Office of Health Statistics

Table 8, to the right, illustrates the number of abortions that were performed with the knowledge that a fetal abnormality existed. Of the abortions performed in 2020, three of the forms indicated that there was a fetal abnormality present at the time of the abortion. Most of the forms indicated that it was unknown if a fetal abnormality was present at the time of the abortion.

Table 8
Induced Abortions Occurring in South
Dakota by Fetal Abnormality, 2020

Presence of Fetal Abnormality	Number	Percentage		
Yes	3	2.4%		
No	2	1.6%		
Unknown	120	96.0%		
Total	125	100%		

Source: South Dakota Department of Health, Office of Health Statistics

Table 9
Induced Abortions Occurring in South
Dakota by Method of Disposal, 2020

Method of Disposal	Number	Percentage
Incineration	73	58.4%
Unknown/ Medical	52	41.6%
Total	125	100%

Source: South Dakota Department of Health, Office of Health Statistics

Table 9, to the left, indicates the method used to dispose of the fetus in 2020. The main method of disposal in 2020 was incineration with 73 or 58.4 percent.

Termination Procedure

The Report of Induced Abortion Form also asked questions about the termination procedure. Figure 10, to the right, illustrates the primary procedures used to perform induced abortions in South Dakota in 2020.

In 2020, suction was used for 58.4 percent of the abortions while 39.2 percent of the abortions used medical/non-surgical.

Figure 10
Induced Abortions Occurring in South Dakota
by Primary Procedure Used, 2020

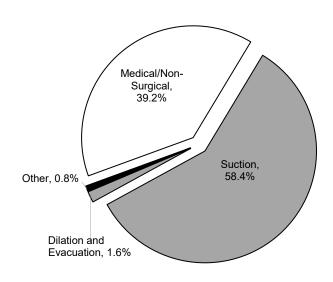


Table 10, to the right, indicates additional procedures that were used to terminate the pregnancy in 2020. No abortions required an additional procedure in 2020. There was one case of a maternal complication reported to the Department of Health in 2020.

Table 10
Induced Abortions Occurring in South Dakota by
Any Additional Procedures Used, 2020

Additional Procedures Used	Number	Percentage		
No Additional Procedure	125	100%		

Source: South Dakota Department of Health, Office of Health Statistics

Figure 11
Induced Abortions Occurring in South Dakota
by Type of Anesthetic Used, 2020

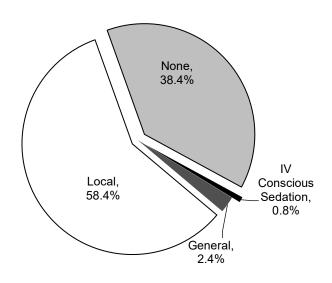


Figure 11, to the left, illustrates the type of anesthetic used for abortions performed in South Dakota. In 2020, 58.4 percent of pregnant mothers were given a local anesthetic, 2.4 percent were given a general anesthetic, and 0.8 percent were given an IV conscious sedation. Pregnant mothers who received no anesthetic made up 38.4 percent.

Source: South Dakota Department of Health, Office of Health Statistics

Reason for the Induced Abortion

The Report of Induced Abortion Form asked a question about the reason for the induced abortion. Table 11, on the next page, illustrates the reasons that pregnant mothers had induced abortions from 2016 to 2020. The mother did not desire to have the child has been the highest response for all five years.

The mother could not afford the child has been the second highest response for all five years. In 2020, 43.2 percent of pregnant mothers gave more than one response while in 2019, 41.3 percent of pregnant mothers gave more than one response.

Table 11 Induced Abortions Occurring in South Dakota by Reason for Abortion, 2016-2020

Reason for Induced Abortion	20	16	2017		2018		2019		2020	
Reason for illuuceu Abortion	Number	Percent								
The mother did not desire to have the child	301	63.8%	324	65.2%	244	63.9%	290	70.0%	88	70.4%
The mother could not afford the child	211	44.7%	221	44.5%	198	51.8%	200	48.3%	63	50.4%
The mother's emotional health was at risk	74	15.7%	72	14.5%	65	17.0%	86	20.8%	22	17.6%
The mother would suffer substantial and irreversible impairment of a major bodily function if the pregnancy continued	31	6.6%	17	3.4%	8	2.1%	15	3.6%	4	3.2%
The pregnancy was a result of rape or incest	4	0.8%	8	1.6%	4	1.0%	8	1.9%	0	0.0%
Other	91	19.3%	79	15.9%	70	18.3%	70	16.9%	16	12.8%

Note: Percentages do not add to 100 because multiple reasons can be given. Source: South Dakota Department of Health, Office of Health Statistics

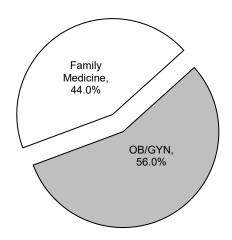
Physician Specialty Information

Figure 12, to the right, illustrate the specialty of the physicians who performed abortions in South Dakota in 2020. Most abortions were performed by an obstetrician/gynecologist. During the 2020 reporting period, none of the physicians who performed induced abortions in South Dakota had their license revoked or suspended or had been subject to other professional sanctions.

Voluntary and Informed Consent Form

Of the 125 report forms received by the South Dakota Department of Health for induced abortions performed in 2020, 124 indicated that patients received the required disclosures.

Figure 12 Induced Abortions Occurring in South Dakota by Physician's Specialty, 2020



The Voluntary and Informed Consent form is used to collect data regarding informed consent information supplied to abortion patients. There were a total of 136 Voluntary and Informed Consent forms received. Of those, 125 indicated that the pregnant mother went on to obtain the induced abortion while 11 did not have the procedure. One pregnant mother obtained an induced abortion and was not provided information because of а medical emergency.

The data showed that of the 136 Voluntary and Informed Consent forms received. 131 received the medical information in person. Of the 136 forms that were received, 130 indicated that the medical information was provided by the physician performing the induced abortion. One received this information from a referring physician. Physicians performing the abortion supplied 132 of the pregnant mothers with the resource information. One receiving the information from an agent of the performing physician, one reported receiving the information from a referring physician, and one reported receiving the information from an agent of a referring physician. A total of 131 pregnant mothers reported receiving the resource information by telephone and four reported receiving the information in person.

Of the 136 forms received, 135 indicated that the pregnant mother was offered the printed materials on public and private assistance agencies. It was reported that three pregnant mothers accepted this information, while 132 did not accept the

information. Of the 136 forms received, 135 indicated that the pregnant mother was offered the Fetal Growth and Development Booklet. It was reported that three accepted this information, while 132 did not accept the information. Of the 136 forms received, 135 indicated that the pregnant mother was offered the DOH website address for "Information on Fetal Development, Birth, Abortion and Adoption". It was reported that five pregnant mothers accepted this information, while 130 did not accept the information.

Of the 136 forms received, 135 indicated that the pregnant mother was offered the opportunity to view the sonogram. Of these, 85 accepted the opportunity to view the sonogram, while 50 did not accept the opportunity to view the sonogram. Of the 136 forms received, 124 indicated the pregnant mother was offered opportunity to hear the heartbeat of the unborn child. It was reported that 38 pregnant mothers accepted the opportunity to hear the heartbeat, while 86 did not accept the opportunity to hear the heartbeat.

Parental Notice

Of the three Parental Consent forms received, three indicated the pregnant mother was an unemancipated minor. Three forms indicated notice was given to the pregnant mother's parent. All three minor pregnant mothers went on to have the induced abortion.

Appendix A: Forms

Physician's Induced Abortion Reporting Form Parental Notice

South Dakota Codified Law §§ 34-23A-39 and 34-23A-7 (also 45 C.F.R. §§ 164.512(b)(1)(i) and 164.514(e)(3)(i))

South Dakota Department of Health 615 East 4th Street

Pierre, South Dakota 57501-2536

SDCL 34-23A-43 (verific	ation purposes)
Name of Hospital, Clinic or Physician's Office:	Date of Report / /
	Patient ID Number:
The patient is (check one box): SDCL 34-23A-7 Emancipated minor (if checked, please skip to letter C) Unemancipated minor, with parental notice required Unemancipated minor, with guardian notice required due Incompetent minor or adult, with guardian notice require	
Complete questions A or B and question C.	
A. Notice was provided, per SDCL §§ 34-23A-39(1) and 34-23A-7 (if checked, please skip to letter C). OR B. Notice was not provided, per SDCL 34-23A-7, to patient's: following three notice exceptions applies (check applicable exceptions)	Parent or □ Guardian/Conservator because one of the
1. A medical emergency existed with insufficient time to	to provide the required notice. SDCL 34-23A-7(1).
34-23A-39(4), and 34-23A-7(1). Mandatory written notice was provided to parent/gr 34-23A-39(4), 34-23A-7(1). OR	ain 24 hours after the abortion. SDCL §§ 34-23A-39(2), uardian after the abortion. SDCL §§ 34-23A-39(2), notice, per SDCL §§ 34-23A-39(2), 34-23A-39(3),
34-23A-39(3), 34-23A-39(4), and 34-23A-7(1 OR	cient does not claim to be mature, and Judge determines of parent would be in patient's best interests.
2. The parent or guardian entitled to notice certifies in guardian's signature notarized. SDCL §§ 34-23A-39	
3. Any judge of a circuit court, after an appropriate he abortion without prior notice. SDCL §§ 34-23A-39	earing, authorizes a physician to perform the induced 0(3) and 34-23A-7(3).
C. Patient obtained induced abortion: Yes No Unknown S and 34-23A-39(4).	SDCL §§ 34-23A-39(1), 34-23A-39(2), 34-23A-39(3),

Return completed report to: South **Dakota Department of Health** 615 East 4th Street Pierre, SD 57501-2536

Physician's Induced Abortion Reporting Form **Voluntary and Informed Consent** South Dakota Codified Law § 34-23A-37

(also 45 C.F.R. §§ 164.512(b)(1)(i) and 164.514(e)(3)(i))

South Dakota Department of Health

Office of Health Statistics

615 East 4th Street

Pierre, South Dakota 57501-2536

Name	ne of Hospital, Clinic or Physician's Office:	Date of Report//					
			Patient ID Number:				
SDCL 3	SDCL 34-23A-43 (verification uplete the appropriate categories regarding informed consent information supplied to 34-23A-10.1(1), information described in SDCL 34-23A-10.1(2), printed education to view sonogram in SDCL 34-23A-37(4).	ied to pı	regnant mothers. This includes information described in				
	Pregnant mother was timely provided the information as descri	ibed ir	n SDCL 34-23A-10.1(1).				
	Information was provided:		,				
	☐ in person (face-to-face)		during telephone conversation				
	Information was provided by:						
	□ referring physician		physician performing induced abortion				
	Pregnant mother was timely provided the information as descr Information was provided:	ribed ir	n SDCL 34-23A-10.1(2).				
	in person (face-to-face)		during telephone conversation				
	Information was provided by:		whysician marforming indused shortion				
	□ referring physician□ agent of referring physician		physician performing induced abortion agent of physician performing induced abortion				
	agent of referring physician	Ш	agent of physician performing induced abortion				
	Pregnant mother was offered the printed materials as described						
	☐ Pregnant mother accepted the printed materials on pub						
	 Pregnant mother did not accept the printed materials o AND 	n publ	ic and private assistance agencies.				
	□ Pregnant mother accepted the Fetal Growth and Devel	opmen	t booklet.				
	☐ Pregnant mother did not accept the Fetal Growth and Development booklet.						
	□ Pregnant mother was offered the DOH website address for "Information on Fetal Development, Birth, Abortion and Adoption."						
	☐ Pregnant mother accepted the DOH website address.						
	☐ Pregnant mother did not accept the DOH website addr	ess.					
	Pregnant mother was offered the opportunity to view a sonogram of her unborn child prior to the procedure as described in SDCL 34-23A-37(4) and 34-23A-52 .						
	☐ Pregnant mother accepted the opportunity to view a so OR	nograi	n of her unborn child.				
	☐ Pregnant mother did not accept the opportunity to view	v a son	ogram of her unborn child.				
	Pregnant mother was offered the opportunity to hear the heartbeat of her unborn child prior to the procedure as described in SDCL 34-23A-37(4) and 34-23A-52 .						
	☐ Pregnant mother accepted the opportunity to hear the local OR	neartbe	eat of her unborn child.				
	□ Pregnant mother did not accept the opportunity to hear the heartbeat of her unborn child.						

Continue to next page

Pregnant mother obtained induced abortion: \Box Yes \Box No \Box Unknown SDCL 34-23A-37(3), 34-23A-37(4), and 34-23A-52.
Pregnant mother obtained induced abortion. Pregnant mother was not provided the information described in SDCL §§ 34-23A-10.1(1) or 34-23A-10.1(2) because of a medical emergency which so complicated the medical condition of the pregnant female as to necessitate the immediate abortion of her pregnancy to avert her death, on the basis of the physician's good faith clinical judgment. SDCL §§ 34-23A-10.1 (introductory paragraph) and 34-23A-7(1), and 34-23A-56. Report of Induced Abortion Form DOH-PO66 must be submitted to Department of Health.
Pregnant mother obtained induced abortion. Pregnant mother was not provided the information described in SDCL §§ 34-23A-10.1(1) or 34-23A-10.1(2) because a delay would have created a serious risk of substantial and irreversible impairment of a major bodily function, in the physician's good faith clinical judgment. SDCL §§ 34-23A-10.1 (introductory paragraph) and 34-23A-7(1), and 34-23A-56. Report of Induced Abortion Form DOH-PO66 must be submitted to Department of Health.

Return completed report to:
South Dakota Department of Health
Office of Health Statistics
615 East 4th Street
Pierre, South Dakota 57501-2536

REPORT OF INDUCED ABORTION

South Dakota Codified Law §§ 34-23A-35, 34-23A-34, 34-23A-19 (also 45 C.F.R. §§ 164.512(b)(1)(i) and 164.514(e)(3)(i)) South Dakota Department of Health Office of Health Statistics 615 East 4th Street

Pierre, South Dakota 57501-2536

		PLACE OF C	OCCURRENCE					
Name of Hospital, Clinic or Physician's Office:			te of Report onth/Day/Year)	Patient	Patient ID Number:			
State:County:	City:		// VFORMATION					
Residence:			sidence Inside City	Marital	Status			
Residence.			-					
State:County:	City:		nits? □ Yes □ No	Married	i? □ Yes □ No			
Zip Code:	•	l .		Of Hist	panic Origin? (check the boxes that			
Race: (check the boxes that best describe the patient's race): White				best describe the patient's Hispanic Origin): No, not Spanish/Hispanic/Latina Yes, Mexican, Mexican American, Chicano Yes, Puerto Rican Yes, Cuban Sea, Spaniard, Salvadoran, Dominican, Columbian) (Specify:)				
Education: (check the box that best d			patient is currently enrolled	, Age on				
check the box that indicates the previo	ous grade or h	ighest degree recieved):		Last Bi	Last Birthday:			
□ 8 th grade or less □ Associate degree (AA, AS, etc.) □ Teacher's Certificate Age, if known, of un				known, of unborn child's father (if was younger than 16 years of age at tion):				
		PAYMENT II	VFORMATION					
Payment for this Procedure:		Insurance Coverage T	ype:		ted for Performing or			
□ Private Insurance			ce Insurance Co.	Treating th	ne Induced Abortion:			
□ Public Health Plan		□ Managed Car		d.				
□ Other (Specify):		□ Other (Specif	•					
		EVIOUS PREGNANC	IES (complete each section					
	Births	N D 1	G 4		minations			
Now Living □ None Number	□ None	Now Dead Number	Spontaneous □ None Number		Previous Induced □ None Number			
		MEDICAL IN	NFORMATION					
Date of Induced Abortion		Normal Menses Began			Presence of Fetal Abnormality?			
(Month/Day/Year)		onth/Day/Year)	Required Counseling?					
/		_//	□ Yes □ No		☐ Yes ☐ No ☐ Unknown			
Approximate Gestational Age		Measurement/Weight	of Fetus	Method of	Disposal:			
			-	☐ Burial	☐ Cremation			
weeks		☐ Unknown (refer to	instructions)	☐ Incinera	ntion Unknown/Medical			
Rhesus factor (Rh) information:	Patient rec	eived Rh test:	□ No	ı				
Kilesus factor (Kil) information.				c. : :	:4'14			
	•	•	nfo from elsewhere I	•				
		positive or negative for		_	□ Unknown			
	Patient rec	ceived Rho (D) immune	globulin injection: \square Ye	es 🗆 No				
Sex of the unborn child: ☐ Male ☐ Female ☐ Unknown								
If sex is known: Did mother use a sex-determining test? ☐ Yes ☐ No								
If Yes, what type of sex-determining test was used?								
Approximate gestati	onal age of u	nborn child, in weeks, v	vhen the test was taken:					
Post-fertilization age:	weeks							
-								
How was the post-fertilization age determined?:								
If next fautilization are use not determined what was the hosis of the determination that are resulting and the second se								
If post-fertilization age was not determined, what was the basis of the determination that an exception existed?								
Was an intra-fetal injection used in	Was an intra-fetal injection used in an attempt to induce fetal demise? □ Yes □ No							
If the contract the state of	-1-1C	dinatas auto 1 /	4-1-1-14	at a made of the				
ii the unborn child was deemed cap	able of expe	nencing pain, what was	the basis of the determina	tion that it w	as a medical emergency?			

-OVER-

REPORT OF INDUCED ABORTION

South Dakota Codified Law §§ 34-23A-35, 34-23A-34, 34-23A-19 (also 45 C.F.R. §§ 164.512(b)(1)(i) and 164.514(e)(3)(i))

South Dakota Department of Health

Office of Health Statistics

615 East 4th Street Pierre, South Dakota 57501-2536

If the unborn child was deemed capable of experiencing pain, did the method of abortion provide the best opportunity for the unborn child to survive? \Box Yes \Box No						
If such a method was not used, what was the basis of the determination that termination in that manner would pose a greater risk either of the death of the pregnant woman or of the substantial and irreversible physical impairment of a major bodily function, not including a psychological or emotional condition, of the woman than other available methods?						
	MEDICAL PI	ROCEDURES				
Primary Procedure That Terminated Pregnancy (check only one)	Type of Termin	ation Procedure	Any Additional Procedures Used (check all that apply)			
Type of Anesthetic Used: None General Regional Docal IV Conscious Sedation	2	on-surgical Evacuation Instillation urettage Hysterectomy s from the Abortion:				
REASON FOR INDUCED ABORTION Check the boxes that best describe the patient's reason: □ The mother would suffer substantial and irreversible impairment of a major bodily function if the pregnancy continued □ The pregnancy was the result of rape □ The mother could not afford the child □ The mother's emotional health was at risk □ The pregnancy was a result of incest □ The mother did not desire to have the child □ Other, which shall be specified:						
PHYSICIAN INFORMATION						
Name of Physician and License Number:		Physician Has Been S License Revocation License Suspension	□ Yes □ No □ Yes □ No			
Physician's Specialty:		Other Professional Sanction □ Yes □ No				

DOH Rev. 06/17