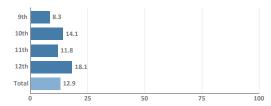
Tobacco Use among South Dakota High Schoolers 2019





All Tobacco (by grade)

The percent of students who used tobacco products on school property on at least one day in the 30 days before the survey (Tobacco products include cigarettes, cigars, smokeless tobacco, shisha or hookah tobacco, and electronic vapor products)





Smoking (by grade)

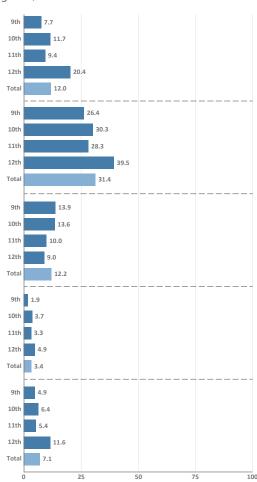
Percent of students who smoked cigarettes on one or more of the past 30 days

Percent of students who ever tried cigarette smoking, even one or two puffs

Percent of students who first tried cigarette smoking before age 13 even one or two puffs

The percent of students who smoked cigarettes on 20 or more of the past 30 days

The percent of students who smoked cigars (cigars, cigarillos, or little cigars) on at least 1 day during the 30 days before the survey

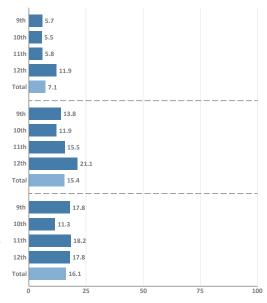


Spit Tobacco (by grade)

The percent of students who used chewing tobacco, snuff, dip, or dissolvable tobacco products on one or more occasion in the past 30 days

The percent of students who ever used chewing tobacco, snuff, dip, snus, or dissolvable tobacco products

The percent of students who believe that chewing tobacco, snus, or dissolvable tobacco products are safer than cigarettes

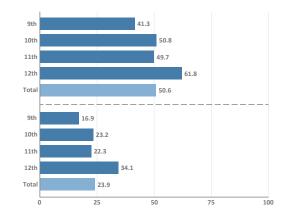




Electronic Vapor (by grade)

The percent of students who ever used an electronic vaping product

The percent of students who used an electronic vapor product on at least 1 day in the past 30 days



Trend Data for South Dakota High Schoolers 2019



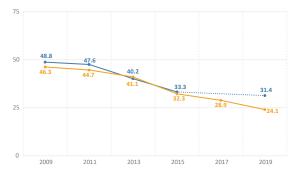


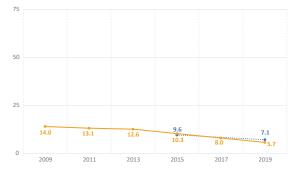
The percent of students who smoked cigarettes on one or more of the past 30 days

The percent of students who ever tried cigarette smoking even one or two puffs

The percent of students who smoked cigars, cigarillos, or little cigars on one or more occasion in the past 30 days







Spit Tobacco

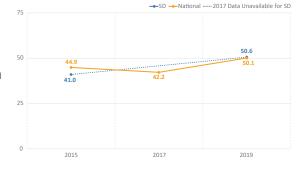
The percent of students who used chewing tobacco, snuff, dip, or dissolvable tobacco products on one or more occasion in the past 30 days





Electronic Vapor

The percent of students who ever used an electronic vapor product



The percent of students who have used an electronic vaping product one or more times in the past 30 days

