Infectious Diseases in South Dakota, 2018

The South Dakota Department of Health (SDDOH) strives to promote healthy living and to protect the health of all South Dakotans. A core public health function is the surveillance of infectious diseases in the state.

Infectious disease surveillance monitors patterns of disease occurrence and assesses the health status of South Dakota's population. Surveillance can detect sudden changes in disease occurrence, such as an outbreak, or identify long-term disease trends or new and emerging diseases. Surveillance activities are linked to public health actions, such as investigation, control and prevention, evaluation, or planning and allocating resources to address the diseases affecting the population.

SDDOH is authorized by South Dakota Codified Law 34-22-12 and Administrative Rules Article 44:20 to receive and process mandatory reports of communicable diseases by physicians, hospitals, laboratories, and institutions, and to establish public health measures to control and prevent disease transmission.

This report provides an overview of disease surveillance conducted by SDDOH in 2018. It highlights important statistics and shows key trends on selected reportable diseases in the state.

Table 83 Reportable Diseases in South Dakota, 2009-2018 (Calendar years)

Reportable diseases	2009	2010	2011	2012	2013	2014	2015	2016	2017	2018	Total
Babesiosis	0	0	0	0	1	1	0	0	0	0	2
Botulism	0	0	0	0	0	0	0	0	0	0	0
Brucellosis	0	0	0	0	1	0	0	0	1	0	2
Campylobacteriosis	300	297	301	276	296	307	346	450	395	532	3500
Carbapenem-resistant Enterobacteriaceae (CRE)	NR	NR	NR	NR	12	3	37	58	64	53	174
Chicken Pox (Varicella)	53	62	67	32	43	23	27	32	24	31	394
Chlamydia	3015	3187	3412	3925	3947	4129	3967	4336	4439	4441	38798
Coccidioidomycosis	NR	5	6	3	14						
Cryptosporidiosis	137	108	143	113	175	151	248	158	163	177	1573
Cyclosporiasis	0	0	0	0	1	0	0	3	4	30	38
Ehrlichiosis and Anaplasmosis	0	0	4	1	1	0	0	1	1	4	12
Giardiasis	113	102	110	144	111	131	129	116	104	114	1174
Gonorrhea	345	467	602	707	789	880	1055	1271	1291	1694	9101
Hantavirus pulmonary syndrome	0	0	1	1	0	0	0	0	1	0	3
Hepatitis A	3	1	2	0	4	3	2	1	1	1	18
Hepatitis B, chronic	33	51	51	51	80	58	52	60	52	46	534
Hepatitis B, acute	4	2	2	2	5	3	2	2	2	1	25
Hepatitis C, chronic	384	350	356	392	406	516	570	714	563	545	4796
Hepatitis C, acute	1	0	0	4	1	0	0	22	20	19	67
Haemophilus influenzae type b	0	0	1	0	3	0	1	1	1	0	7
Hemolytic uremic syndrome	3	2	0	0	0	1	1	1	0	0	8
HIV and AIDS	21	35	21	29	36	31	25	47	41	31	286
Legionellosis	2	9	2	9	8	9	10	9	15	33	106
Leprosy	0	0	0	0	0	0	0	0	0	0	0
Listeriosis	1	3	1	0	0	0	0	0	2	1	8
Lyme disease	1	1	4	4	4	2	5	11	12	7	51
Malaria	1	3	2	5	7	5	4	4	8	9	48
Measles	0	0	0	0	0	8	2	0	0	0	10
Meningococcal disease	5	0	3	0	4	2	1	1	0	0	16

Reportable diseases	2009	2010	2011	2012	2013	2014	2015	2016	2017	2018	Total
Mumps	2	2	0	0	0	0	0	2	0	0	6
Pertussis	56	32	37	71	67	109	16	15	9	163	575
Q fever	9	4	1	2	4	5	5	4	5	12	51
Rabies, animal	53	32	40	60	28	21	29	27	22	15	327
Salmonellosis	197	186	162	170	183	164	230	305	226	227	2050
Shiga toxin-producing E. coli	71	35	41	48	42	41	62	84	91	204	719
Shigellosis	4	7	6	11	190	616	285	28	29	26	1202
Spotted fever rickettsiosis	0	0	1	1	7	3	2	6	13	14	47
Methicillin-resistant Staph aureus (MRSA), invasive	94	98	91	89	94	124	159	144	115	173	1181
Strep. pneumoniae, invasive	NR	NR	42	97	99	88	110	129	135	106	806
Syphilis (primary, secondary, and early non-primary non-secondary)	2	4	0	21	49	76	48	41	52	50	293
Syphilis, congenital	0	0	0	0	0	3	0	2	3	1	8
Toxic shock syndrome	0	0	0	0	0	0	3	1	0	1	5
Tularemia	5	11	8	5	7	5	25	14	13	9	102
Tuberculosis	18	15	15	19	9	8	17	12	14	12	127
Typhoid fever	2	1	0	0	3	0	1	2	0	0	9
West Nile fever	15	16	2	141	92	45	29	117	46	122	625
West Nile neuroinvasive	6	4	0	62	57	12	11	35	27	47	261
Vibriosis	NR	5	12	9	26						

^{*}NR = not reportable

Source: South Dakota Department of Health, Office of Disease Prevention Services, Maven report by calendar year. Minor variances from past reports reflect differences between MMWR year and calendar year, cross-year deduplication and recategorization.

Table 84 Reportable diseases by county of residence, South Dakota, 2018 (Calendar years)

County of residence	Campylobacteriosis	Chlamydia	Cryptosporidiosis	Giardiasis	Gonorrhea	Hepatitis B, chronic	Hepatitis C, chronic	Legionellosis	MRSA, invasive	Pertussis	Salmonella	Shigellosis	Strep. pneumo, invasive	Shiga Toxin-Prod <i>E. col</i> l	Tularemia	Varicella (Chicken pox)	West Nile disease
TOTAL	532	4441	177	114	1694	46	545	33	173	163	227	26	106	204	9	31	169
Incidence*	60.3	503.4	20.1	12.9	192.0	5.2	61.8	3.7	19.6	18.5	25.7	2.9	12.0	23.1	1.0	3.5	19.2
Aurora	<5	12	<5	0	<5	0	0	0	0	0	<5	0	<5	<5	<5	0	0
Beadle	13	47	7	<5	5	<5	<5	0	5	0	<5	<5	<5	<5	<5	<5	6
Bennett	<5	43	0	0	29	0	<5	0	<5	0	<5	0	0	0	0	0	0
Bon Homme	12	11	<5	0	5	0	<5	<5	0	<5	<5	0	0	0	0	0	<5
Brookings	5	135	10	6	9	<5	8	<5	0	0	6	<5	<5	<5	0	<5	5
Brown	17	154	<5	<5	21	6	15	0	5	18	<5	0	10	<5	0	<5	15
Brule	9	18	0	<5	8	0	6	0	<5	<5	0	0	<5	<5	0	0	<5
Buffalo	0	38	0	0	12	0	16	0	<5	6	<5	0	<5	0	0	0	<5
Butte	10	37	<5	0	7	0	6	0	<5	<5	6	0	<5	<5	0	0	<5
Campbell	6	<5	0	0	0	0	0	0	0	0	<5	0	0	0	0	0	0
Charles Mix	14	59	0	<5	20	0	5	0	5	<5	<5	0	<5	0	<5	0	5
Clark	6	6	<5	<5	<5	0	0	0	0	0	<5	0	0	<5	0	0	<5
Clay	7	70	7	5	8	<5	<5	0	<5	0	<5	0	<5	8	0	0	<5
Codington	14	69	10	<5	14	<5	9	0	6	<5	19	0	0	<5	0	0	8
Corson	<5	78	0	0	57	0	27	0	<5	8	<5	0	<5	5	0	0	<5
Custer	7	24	0	<5	6	0	5	<5	<5	0	<5	0	<5	<5	0	0	0
Davison	18	82	5	<5	25	0	8	0	9	<5	<5	<5	<5	21	<5	<5	<5
Day	<5	18	<5	0	<5	0	<5	0	<5	0	<5	0	<5	<5	0	0	<5
Deuel	17	6	<5	0	0	0	0	0	<5	0	<5	0	<5	<5	0	0	0
Dewey	7	150	0	<5	88	0	20	0	<5	<5	<5	0	<5	<5	0	0	5
Douglas	8	5	<5	0	<5	0	0	0	0	0	<5	0	0	<5	0	0	<5

County of residence	Campylobacterios	Chlamydia	Cryptosporidiosis	Giardiasis	Gonorrhea	Hepatitis B, chronic	Hepatitis C, chronic	Legionellosis	MRSA, invasive	Pertussis	Salmonella	Shigellosis	Strep. pneumo, invasivo	Shiga Toxin-Prod <i>E.</i> (Tularemia	Varicella (Chicken pox)	West Nile disease
	SIS.	<u>d</u> .	Si:	ISis	1ea	ġ.	<u>Ř</u> .	Sis	sive	Sic.	జ	Sis	sive	60/	<u>≅</u> .	, X	ase
Edmunds	<5	< 5	<5	<5	0	0	0	<5	<5	21	<5	0	0	<5	0	0	< 5
Fall River	9	14	<5	0	<5	Ö	<5	0	<5	0	<5	<5	< 5	0	0	0	0
Faulk	<5	<5	0	0	0	<5	0	0	0	0	0	0	0	0	0	0	<5
Grant	<5	12	<5	0	0	0	<5	0	0	<5	<5	0	0	0	0	0	<5
Gregory	9	7	<5	<5	0	0	0	0	<5	<5	<5	0	<5	<5	0	0	0
Haakon	<5	<5	0	0	0	0	0	0	0	0	<5	0	0	0	0	0	0
Hamlin	10	15	8	<5	<5	0	0	0	<5	0	<5	0	0	<5	0	0	<5
Hand	<5	<5	<5	0	0	0	<5	0	0	0	<5	0	0	0	0	0	0
Hanson	6	5	0	0	<5	0	0	0	0	0	<5	0	<5	<5	0	0	<5
Harding	6	<5	0	0	0	0	0	0	0	0	<5	<5	0	0	0	0	0
Hughes	<5	67	<5	13	17	0	18	0	7	11	<5	0	<5	<5	0	<5	10
Hutchinson	16	5	9	0	<5	0	<5	0	0	0	<5	0	<5	5	0	0	<5
Hyde	<5	<5	0	0	0	0	0	0	0	0	0	0	0	0	0	0	<5
Jackson	<5	28	0	0	11	0	0	0	<5	0	<5	0	0	0	0	<5	0
Jerauld	<5	0	<5	0	0	0	<5	0	0	0	0	0	0	0	0	0	<5
Jones	0	0	0	0	0	0	<5	0	0	0	0	0	0	0	0	0	0
Kingsbury	8	<5	0	0	0	0	<5	0	0	0	<5	0	<5	5	0	0	<5
Lake	5	25	<5	<5	<5	0	<5	0	0	0	5	0	<5	<5	0	0	<5
Lawrence	11	94	<5	6	8	0	12	<5	<5	0	5	0	0	5	0	0	<5
Lincoln	17	139	9	6	16	<5	9	<5	<5	<5	19	<5	5	12	<5	<5	11
Lyman	<5	37	<5	0	21	0	15	0	0	18	0	0	0	0	0	0	<5
Marshall	<5	<5	<5	0	0	<5	<5	0	<5	0	<5	0	<5	<5	0	<5	<5
McCook	7	6	6	<5	<5	0	<5	<5	<5	0	<5	0	<5	<5	0	<5	0
McPherson	<5	0	<5	0	0	0	0	0	0	<5	<5	0	0	<5	0	0	0
Meade	15	82	0	0	8	<5	16	<5	<5	<5	<5	<5	0	6	0	0	<5
Mellette	<5	17	0	0	9	0	<5	0	<5	0	<5	0	0	0	0	0	<5
Miner	5	<5	<5	0	0	0	0	0	0	0	<5	0	0	0	0	0	<5
Minnehaha	51	1106	30	22	388	21	150	14	35	16	36	8	23	37	<5	12	14
Moody	5	15	<5	0	<5	0	11	0	<5	0	<5	0	0	0	0	<5	0
Oglala Lakota	8	346	0	5	225	0	16	<5	8	0	6	<5	<5	<5	0	0	<5
Pennington	54	762	<5	5	421	<5	87	5	27	7	17	<5	9	19	0	<5	12
Perkins	9	<5	0	0	0	0	0	0	0	<5	<5	0	0	<5	0	0	0
Potter	<5	6	0	0	<5	0	0	0	<5	<5	<5	0	0	<5	0	0	<5
Roberts	7	85	0	<5	22	0	14	0	<5	<5	5	0	<5	<5	<5	0	<5
Sanborn	5	<5	<5	<5	0	0	<5	0	<5	0	0	0	0	<5	0	0	0
Spink	6	7	0	<5	<5	0	<5	0	<5	20	<5	0	<5	0	0	0	<5
Stanley	<5	7	0	0	<5	0	0	0	0	0	<5	0	<5	<5	0	0	<5
Sully	0	<5	0 5	0	0	0	0	0	0	0	0	0	0	0	0	0	<5
Todd	10	257		<5	143	0	15	<5	9	<5	<5	<5	<5	<5	<5	0	<5
Tripp	<5	27	<5	<5	12	<5	<5	0	<5	0	<5	0	<5	0	0	0	<5
Turner	9	5	<5	0	0	0	<5	<5	<5	0	<5	<5	<5	<5	0	0	0
Union	5	34	5	<5	7	0	<5	0	0	0	8	0	<5	<5	0	0	7
Walworth	6	18	0	0	14	0	6	0	<5	0	0	0	<5	<5	0	0	<5
Yankton	12	95	15	11	17	<5	5	0	<5	0	7	<5	<5	9	0	0	5
Ziebach	<5	21	0	0	11	0	5	0	0	0	<5	0	0	0	0	0	<5
*Incidence: ca	ises pe	er 100.00	Jaoa Ot	uation													

*Incidence: cases per 100,000 population
Individual county events of 1, 2, 3 or 4 are published as <5

Table 85 Reportable diseases by gender, race and age, South Dakota, 2018 (Calendar years)

Table 85	керс	ortable	e ais	sease	es by	gend	ier,	race a	<u>ana</u>	age,	<u>, 501</u>	ith D	akot	a, 2	<u>018</u>	Calend	ar yea	(5)		
	Campylobacteriosis	Chlamydia	CRE	Cryptosporidiosis	Giardiasis	Gonorrhea	Hepatitis B, chronic	Hepatitis C, chronic	HIV and AIDS	MRSA, invasive	Pertussis	Salmonellosis	Shiga Toxin-Producing <i>E. col</i> i	Shigellosis	Strep. pneumo, invasive	Syphilis (P, S, E non-P non-S)	Tuberculosis	Tularemia	Varicella (Chicken pox)	West Nile disease
Total	532	4441	53	177	114	1694	46	545	31	173	163	227	204	26	106	50	12	9	31	169
Incidence*	60.3	503.4	6.0	20.1	12.9	192.0	5.2	61.8	3.5	19.6	18.5	25.7	23.1	2.9	12.0	5.7	1.4	1.0	3.5	19.2
Gender																				
Female	196	3013	38	82	59	975	21	240	5	72	90	105	127	12	55	12	7	5	11	70
Male	336	1428	15	95	55	719	25	305	26	101	73	122	77	14	51	38	5	4	20	99
Race																				
White	455	1762	35	164	89	367	12	227	15	110	104	190	175	17	78	23	4	8	16	143
Am.Indian	48	1881	15	8	15	1162	1	258	9	51	53	27	18	4	18	19	4	1	11	21
Black	2	271	1	1	1	114	16	8	6	4	0	2	0	0	5	6	4	0	2	2
Asian	1	20	2	2	1	5	8	2	0	1	0	2	0	1	0	0	0	0	1	1
Other	13	125	0	1	5	22	9	18	1	5	1	7	1	3	3	2	0	0	1	0
Unknown	8	382	0	1	3	24	0	26	0	0	4	3	7	1	1	0	0	0	0	2
Age group																				
<1 yr	5	2	0	2	2	0	0	0	0	4	10	5	10	0	2	0	0	0	13	0
1-4 yrs	60	1	0	32	21	0	0	0	0	3	13	13	33	10	4	0	0	1	10	2
5-14 yrs	43	38	1	31	15	13	0	0	0	1	74	30	25	1	0	0	0	2	5	1
15-24 yrs	90	2,725	1	27	9	720	8	54	3	2	37	21	46	3	3	15	1	0	2	14
25-39 yrs	133	1,485	11	35	31	818	18	230	13	17	17	45	26	7	15	24	4	0	1	31
40-64 yrs	142	188	21	31	22	141	18	226	15	81	8	70	33	4	38	10	3	3	0	80
≥65 yrs	59	2	19	19	14	2	2	35	0	65	4	43	31	1	44	1	4	3	0	41

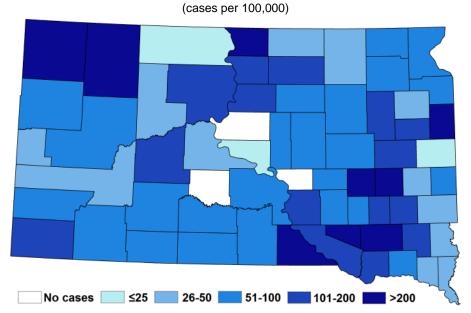
*Incidence: cases per 100,000 population

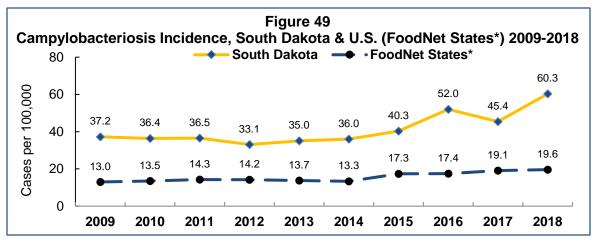
Campylobacteriosis

Campylobacter is a bacterium that can cause diarrhea, often bloody, abdominal pain, vomiting, fever, nausea, and malaise. Most cases of campylobacteriosis are relatively mild, lasting one to two days. Some cases, however, are more severe and relapses occur in about 20 percent of patients. Complications may include convulsions, neonatal septicemia, extra-intestinal infection, arthritis, and one in 1,000 campylobacteriosis cases leads to Guillain-Barré syndrome. Campylobacterassociated deaths are rare.

Campylobacteriosis has been the most commonly reported enteric bacterial pathogen in South Dakota since 2001. In 2018, there were 532 cases of *Campylobacter* infection reported, surpassing the previous record high of 450 cases reported in 2016. Counties with the highest incidence (cases per 100,000 population) included Harding (480.4), Campbell (435.7), Deuel (392.0), and Perkins (308.0). Young adults 25-39 years old had the highest rate of disease. South Dakota's rate of campylobacteriosis ranks high nationally, usually double the rate of states receiving enhanced funding for conducting active surveillance for foodborne disease (FoodNet).

Figure 48
Incidence of Campylobacteriosis by County of Residence: South Dakota, 2018





^{*}FoodNet states include CA, CO, CT, GA, MD, MN, NM, NY, OR, and TN.

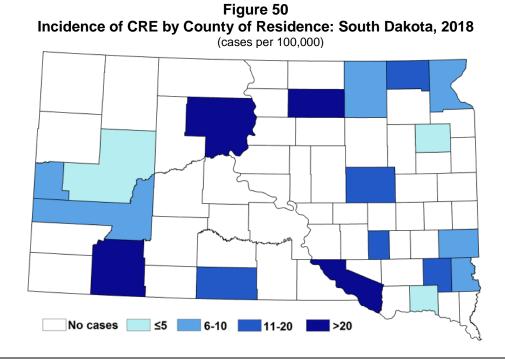
Carbapenem-resistant Enterobacteriaceae (CRE)

Carbapenem-resistant *Enterobacteriaceae* (CRE) are a family of bacteria that are difficult to treat because they are highly resistant to antibiotics. CRE are an important emerging threat to public health. Common *Enterobacteriaceae* include *Klebsiella* species, *Enterobacter* species, and *Escherichia coli*. These bacteria are typically found in the human gastrointestinal tract. However, they can spread outside the gut and cause serious infections, such as urinary tract infections, bloodstream infections, wound infections and pneumonia. *Enterobacteriaceae* can cause infections in people in both healthcare and community settings.

Carbapenems are a group of antibiotics that are usually reserved to treat serious infections, particularly when these infections are caused by bacteria that are highly resistant to other antibiotics. Sometimes carbapenems are considered antibiotics of last resort for some infections.

Some *Enterobacteriaceae* can no longer be treated with carbapenems because they have developed resistance to these antibiotics (i.e., CRE), making antibiotics ineffective in killing the resistant organism.

In South Dakota, 53 cases of CRE were reported in 2018. The statewide incidence was 6.0 cases per 100,000 population.



Chlamydia

Chlamydia is a common sexually transmitted disease (STD) caused by the bacterium *Chlamydia trachomatis* that can infect both men and women. Chlamydia transmission occurs during contact with mucus membrane secretions of infected individuals – almost always during sexual activity. Neonatal transmission occurs when an infant is born to an infected mother, and may then cause pneumonia or conjunctivitis in the newborn. Most female infections are asymptomatic or mild, but can cause mucus-pus discharges, pelvic inflammatory disease, infertility and ectopic pregnancy. Men experience urethral discharge, epididymal pain and sexually reactive arthritis. The number of chlamydia cases has been increasing over the past decade in South Dakota. In 2018, there were 4,441 cases reported. Youth in the 15-24 year age group had the highest rate.

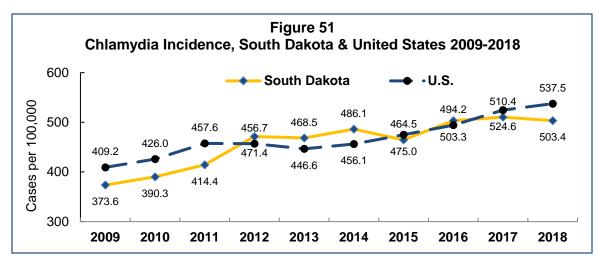
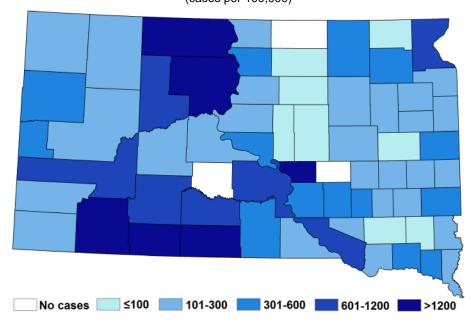


Figure 52
Incidence of Chlamydia by County of Residence: South Dakota, 2018
(cases per 100,000)



Cryptosporidiosis

Cryptosporidiosis is a diarrheal disease caused by a chlorine-tolerant protozoan parasite that is transmitted by cattle or human feces through contaminated food or water or by direct person-to-person or animal-to-person contact. In 2018, there were 177 cases (20.1 cases per 100,000 population) reported in South Dakota. Children less than 15 years old had the highest rate of disease. South Dakota's cryptosporidiosis rate has been consistently higher than the national rate over the past decade.

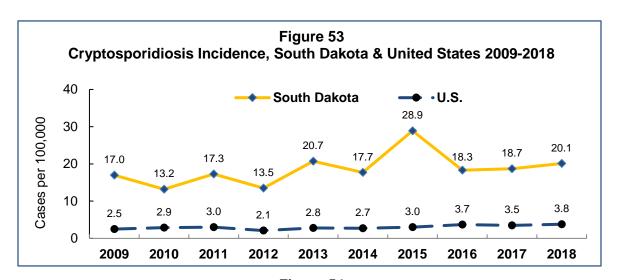
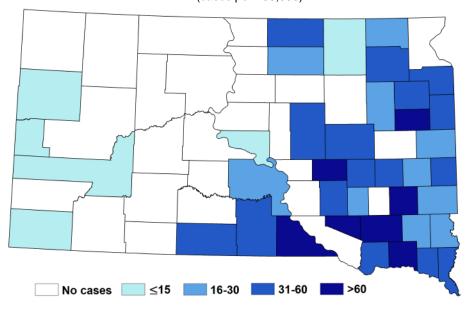


Figure 54
Incidence of Cryptosporidiosis by County of Residence: South Dakota, 2018
(cases per 100,000)



Escherichia coli, shiga toxin-producing (STEC)

Shiga-toxin producing *E. coli* (STEC) often causes severe bloody diarrhea and abdominal pain. The illness usually resolves in five to ten days. In some individuals, however, complications may involve severe hemorrhagic colitis, hemolytic uremic syndrome, thrombotic thrombocytopenic purpura, and even death. STEC is transmitted by meat, water, fresh vegetables or other foods contaminated by feces of cattle, sheep, deer, and other animals. Person-to-person transmission can also occur. Human infection can be prevented by proper slaughtering and processing methods, adequate cooking of meats, proper kitchen hygiene, pasteurization of dairy products and fruit juices, and hand-washing after contact with cattle or their feces. Individuals with STEC infections are restricted from commercial food handling, child day care, or patient health care until two successive negative fecal samples are produced.

Culture-independent diagnostic testing (CIDTs) is rapidly being adopted by clinical laboratories in the state for detecting STEC infections. The STEC surveillance case definition used by SDDOH to classify and report cases was updated in 2018. Individuals testing positive by CIDT (but not subsequently confirmed by culture) were included in the 2018 reported case count totals.

In 2018, 204 cases of STEC were reported, representing a 229 percent increase above the fiveyear median (median: 62). The incidence rate was 23.1 cases per 100,000 population. The large increase in reported STEC cases is due in part to the change in the surveillance case definition. South Dakota's STEC rate has been greater than two times the national rate over the past decade. There were 68 cases (33%) that occurred in children less than 15 years of age. Five cases of hemolytic uremic syndrome (HUS) associated with STEC infection were reported.

In addition to E. coli O157:H7, there are several other STEC serotypes. The following serotypes were identified in South Dakota cases in 2018: 33 cases O157:H7, 18 cases O103, 15 cases O121, 8 cases O111, 4 cases O26, 3 cases O145, and 2 cases O45.

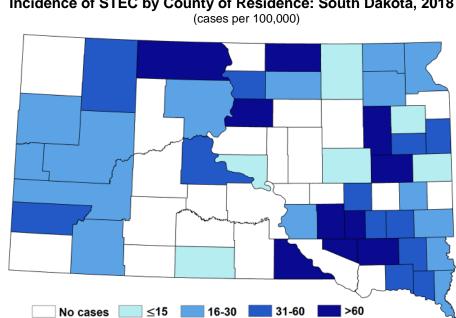
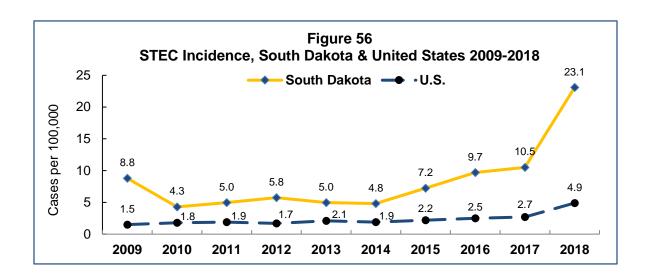


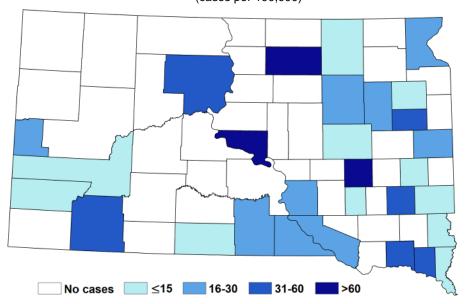
Figure 55 Incidence of STEC by County of Residence: South Dakota, 2018

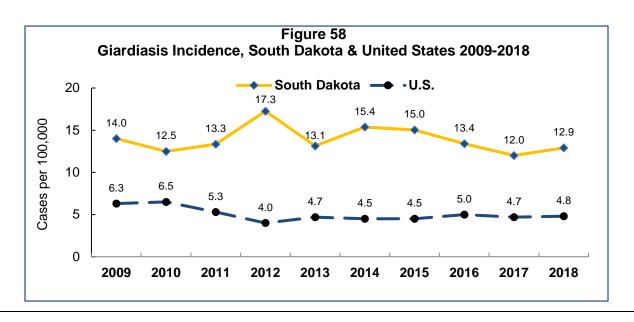


Giardiasis

Giardiasis is a gastrointestinal disease involving diarrhea and abdominal cramps that is caused by a protozoan parasite called *Giardia lamblia* (*G. intestinalis*, *G. doudenalis*). Giardiasis is transmitted person-to-person or by contaminated water, or in some cases animal-to-human. In 2018, 114 cases of *Giardia* infection were reported in South Dakota residents (12.9 cases per 100,000 population), which was close to the five-year median (median: 116). South Dakota's giardiasis rate has been more than double the national rate over the past decade.

Figure 57
Incidence of Giardiasis by County of Residence: South Dakota, 2018
(cases per 100,000)



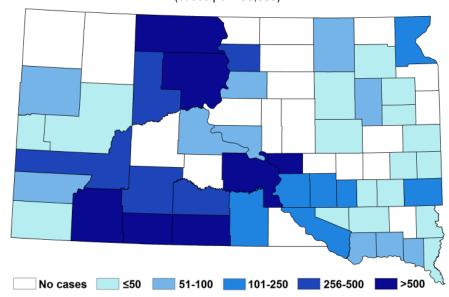


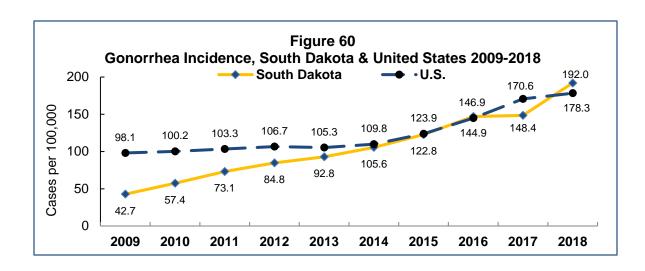
Gonorrhea

Gonorrhea is a sexually transmitted disease (STD) that can cause infections in the genitals, rectum, and throat, and less commonly as an invasive, disseminated disease. Gonorrhea is most common among young people ages 15-24 years. Although gonorrhea may be asymptomatic, untreated gonorrhea can cause serious and permanent health problems in both women and men. In women, untreated gonorrhea can cause pelvic inflammatory disease with complications such as scar tissue in fallopian tubes, ectopic pregnancy, infertility and long-term pelvic/abdominal pain. In men gonorrhea may infect the tubes attached to the testicles which may cause sterility.

Gonorrhea has been increasing over the past decade in South Dakota. In 2018, there were 1,694 cases, which is a rate of 192.0 cases per 100,000 population. The median age for gonorrhea cases was 26 years old (range: 13 to 67). Females accounted for 58 percent of cases.

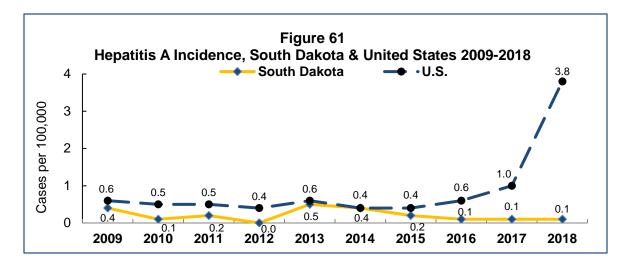
Figure 59
Incidence of Gonorrhea by County of Residence: South Dakota, 2018
(cases per 100,000)





Hepatitis A, acute

Hepatitis A is a liver disease caused by the hepatitis A virus (HAV), which infects humans through fecal-oral transmission. Since the licensure of the hepatitis A vaccine in 1995-1996, rates of infection have declined significantly. In South Dakota, one case of hepatitis A was reported in 2018.



Hepatitis B, acute and chronic

Hepatitis B is a liver disease caused by the hepatitis B virus (HBV). This virus is transmitted when blood and other body fluid from an infected person enters the body of someone who is not infected during sexual contact; sharing needles, syringes, or other drug-injection equipment; or from mother to baby at birth. For some individuals, hepatitis B is an acute, or short-term, illness but for others, it can become a long-term, chronic infection. Risk for HBV chronic infection is related to age at infection: approximately 90 percent of infected infants become chronically infected, compared with 2-6 percent of adults. Chronic hepatitis B can lead to serious health issues, like cirrhosis or liver cancer.

The best way to prevent hepatitis B is by getting vaccinated. HBV vaccine is now recommended at birth and for children and adolescents who did not complete vaccination as infants. HBV vaccination is not mandatory for school entry in South Dakota. Adults who should consider HBV vaccination include: people who have more than one sex partner in six months, men who have sex with other men, sex contacts of infected people, people who inject illegal drugs, health care and public safety workers who might be exposed to infected blood or body fluids, household contacts of persons with chronic HBV infection and hemodialysis patients.

In 2018, there was one case of acute hepatitis B and 46 cases of chronic hepatitis B reported in South Dakota. The median age of cases was 36 years old (range: 18 to 67) and 55 percent were male.

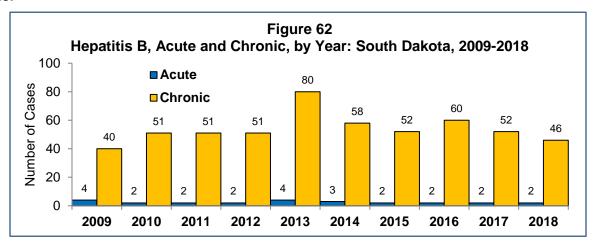
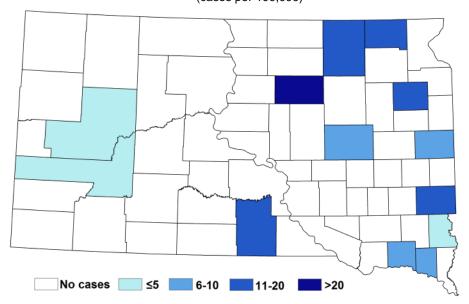


Figure 63
Incidence of Hepatitis B, Chronic, by County of Residence: South Dakota, 2018
(cases per 100,000)



Hepatitis C, acute and chronic

Hepatitis C causes liver disease. For most people hepatitis C is a long-term, chronic infection and may cause long-term health problems resulting in death. The majority (70-80%) of persons might not be aware of their infection because they do not become clinically ill. There is no vaccine available for hepatitis C. Hepatitis C is a blood-borne virus and the greatest risk for infection is among persons who inject drugs.

There were 564 cases of hepatitis C (19 acute, 545 chronic) reported during 2018 in South Dakota. The counties with the highest incidence (cases per 100,00 population) were Buffalo (785.9), Corson (648.3), Lyman (418.7), and Dewey (338.8).

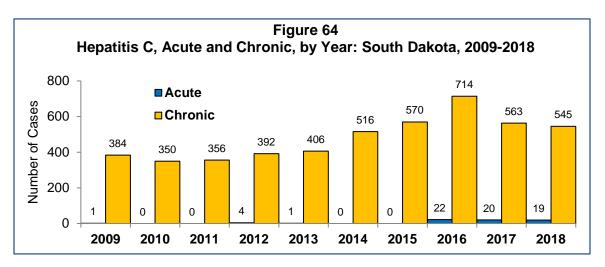
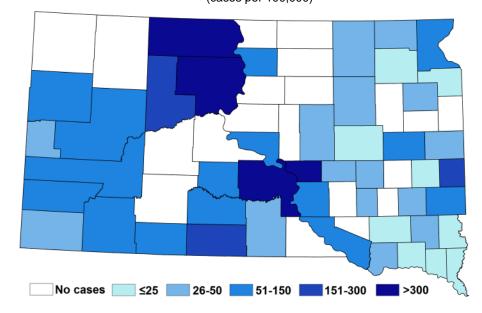


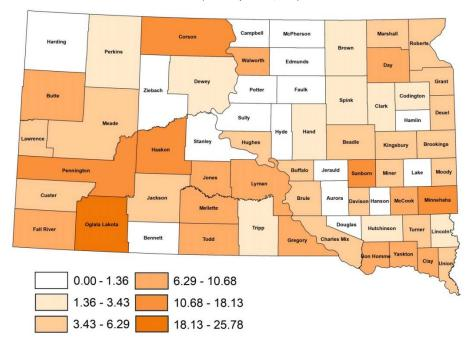
Figure 65
Incidence of Hepatitis C, Acute and Chronic, by County of Residence: South Dakota, 2018
(cases per 100,000)



HIV and AIDS

Human immunodeficiency virus (HIV) infection may lead to acquired immunodeficiency syndrome, or AIDS. HIV is spread mainly by having sex with or sharing drug injection needles and syringes with someone who is already infected with HIV. The only way to know for sure if you have HIV infection is to get tested. In 2018, 31 new HIV/AIDS cases were reported in South Dakota.

Figure 66
Incidence of HIV/AIDS, by County of Residence: South Dakota, 1985-2018
(cases per 10,000)



Influenza

The 2018–2019 influenza season was a moderate severity season with two waves of influenza A activity of similar magnitude during the season: A(H1N1) pdm09 predominated from October 2018 to mid-February 2019, and A(H3N2) activity increased from mid-February through mid-May.

In South Dakota, there were 9,555 confirmed influenza cases reported to SDDOH, including 462 (5%) A(H3N2), 381 (4%) A(H1N1), 8,336 (87%) A-not subtyped, and 376 (4%) influenza B. The number of laboratories using rapid confirmatory tests has increased, which may account for some of the increase in confirmed

Table 86
South Dakota Influenza Cases by Age
Group, 2018-2019

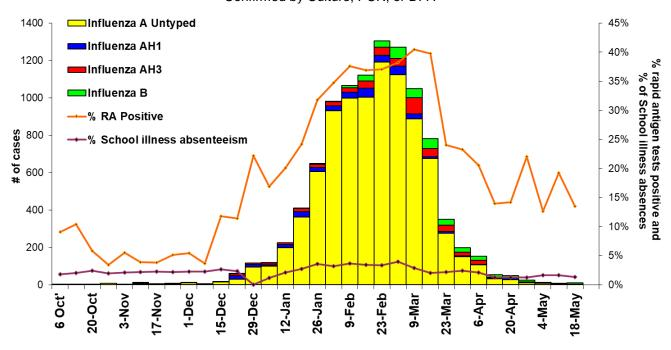
Lab Con Influenza (by DFA,	a Cases			enza ciated italizations	Influenza Associated Deaths				
Age Group	# Case	es (%)	# Hos	sp (%)	Deaths (%)				
0-4	2428	(25%)	89	(14%)	1	(2%)			
5-18	1635	(37%)	31	(5%)	0	(0%)			
19-49	1222	(20%)	104	(16%)	5	(12%)			
50-64	732	(9%)	134	(21%)	10	(23%)			
> 64	1145	(9%)	295	(45%)	27	(63%)			
Total	9555	•	653	•	43	•			

cases reported in the 2018–2019 influenza season. Additionally, 33,968 rapid antigen influenza tests were performed with 9,857 positive results (20%); 8,345 (85%) positive for influenza A and 1,512 (15%) positive for influenza B.

The first confirmed case of influenza was reported the first week of October 2018 and the last case reported late September 2019. The peak of the season was the third week in February 2019 with A(H1N1), A(H3N2) and influenza B viruses all circulating at the same time.

There were 653 hospitalizations and 43 influenza-associated deaths reported during the 2018–2019 influenza season.

Figure 67
2018-2019 Influenza Season Lab Confirmed Influenza cases*,
% Rapid Antigen Positive, & % School Absenteeism SD
* Confirmed by Culture, PCR, or DFA



Legionellosis

Legionellosis includes two diseases, Legionnaires' disease and Pontiac fever, caused by exposure to *Legionella* bacteria. Legionnaires' disease causes pneumonia, while Pontiac fever causes a milder illness with fever and muscle aches. *Legionella* is naturally found in the environment, usually in water. People can get legionellosis after breathing in water droplets that contain the bacteria.

There were 33 cases of legionellosis reported in South Dakota in 2018, a 267 percent increase over the five-year median (median: 9). Fifteen cases were associated with a general community increase of legionellosis in the Sioux Falls area during the summer of 2018. SDDOH, in collaboration with the Sioux Falls Health Department and the Centers for Disease Control and Prevention, conducted an enhanced investigation in the Sioux Falls area that did not find evidence to suggest the cases occurred after exposure to a single source.

Lvme disease

Lyme disease is caused by the spirochete *Borrelia burgdorferi* and is transmitted to humans by bites from *Ixodes scapularis*, commonly known as the blacklegged tick or deer tick. Currently, *I. scapularis* has only been found and documented in a few locations in eastern South Dakota, so the risk of exposure to Lyme disease in South Dakota is low.

In 2018, seven cases of Lyme disease were reported in South Dakota residents. Five (71%) cases reported recent travel outside of South Dakota, mainly to states along the Great Lakes, where they were likely exposed to blacklegged ticks.

Methicillin-resistant Staphylococcus aureus (MRSA), invasive

Methicillin-resistant *Staphylococcus aureus* (MRSA) is a bacterium resistant to most commonly used antibiotics. Most MRSA infections are skin infections, but may cause life-threatening bloodstream infections, pneumonia and surgical site infections.

In 2018, there were 173 cases of invasive MRSA reported in South Dakota, a 40 percent increase from the five-year median (median: 124). The highest rate of disease was among the elderly, ages 65 years and older.

Pertussis (whooping cough)

Pertussis, commonly called whooping cough, is an acute infectious bacterial disease caused by *Bordetella pertussis*. The bacteria produce toxins that inflame and paralyze respiratory cilia causing severe coughing. Pertussis is transmitted by aerosolized droplets of respiratory secretions from infected individuals. Infants and young children are at higher risk of pertussis-associated complications, hospitalization and death. The most common complication is secondary bacterial pneumonia. Youth and adults infected with pertussis may expose unprotected infants who are at risk of severe disease and complications.

In 2018, 163 cases of pertussis were reported in South Dakota. This represented a 919 percent increase over the five-year median (median: 16). Sixty percent (97 cases) were in children less than 15 years old.

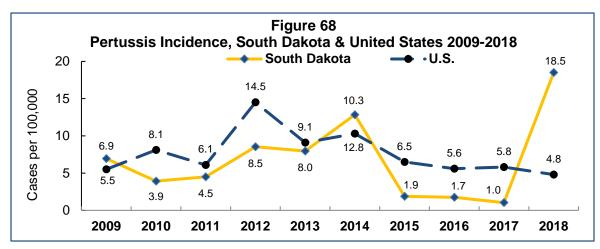


Figure 69
Incidence of Pertussis by County of Residence: South Dakota, 2018
(cases per 100,000)

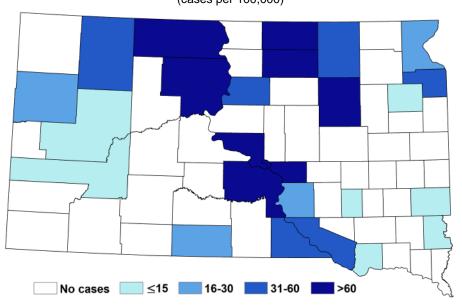
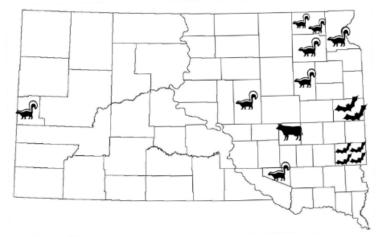


Figure 70
Animal Rabies in South Dakota, 2018



Rabies, animal

Rabies is a viral disease affecting the central nervous system. All mammals, including humans, are susceptible to the rabies virus. Bites from infected animals constitute the primary route of transmission. Rabies is a fatal disease and cannot be treated once symptoms appear. Fortunately, rabies successfully prevented by using postprophylaxis in exposure people exposed to the rabies virus. While the last human rabies case in South Dakota occurred in 1970, substantial resources are spent managing potential exposures to rabies because

of its constant presence in the state. Skunks (*Memphitis mephitis*) are the primary rabies reservoir in South Dakota. Over the past decade 48 percent of skunks tested have been rabid. Bat rabies is also enzootic in South Dakota with three percent of bats tested being positive.

A total of 15 animals tested positive for rabies in 2018, a 32 percent decrease from the 22 positive animals reported in 2017. This represents the lowest yearly number of rabid animals recorded in South Dakota. These 15 rabid animals included only one domestic animal (a cow), and 14 wild animals (8 skunks and 6 bats). No human rabies was reported.

Rabid animals during 2018 were from the following counties: Brookings 2, Clark 1, Day 1, Douglas 1, Hand 1, Lawrence 1, Marshall 2, Minnehaha 4, Roberts 1, and Sanborn 1.

Salmonellosis

Salmonella is a bacterium that can cause diarrhea, fever, and abdominal cramps between 12 and 72 hours after infection. The illness usually lasts four to seven days, and most individuals recover without treatment, but in some with diarrhea infection may spread from the intestines to the blood stream, and then to other body sites. In severe cases, infection may cause death. The elderly, infants, and those with impaired immune systems are more likely to have a severe illness.

In 2018, 227 cases of salmonellosis were reported in South Dakota (incidence of 25.7 cases per 100,000 population), which was close to the five-year median (median: 226). The *Salmonella* serotypes most commonly identified were *S.* Typhimurium (53 cases) and *S.* Enteritidis (29 cases), accounting for 42 percent of cases with available serotype information.

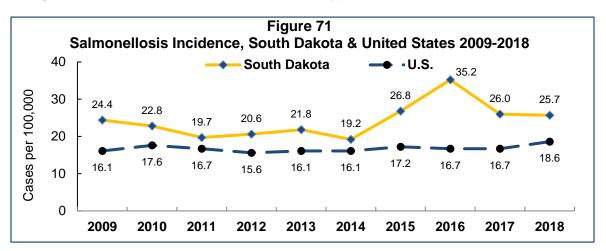
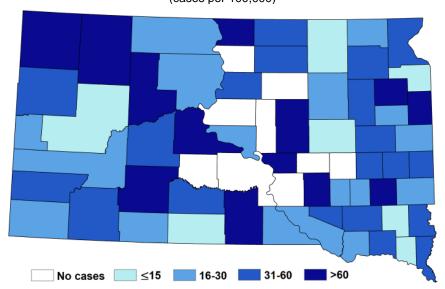


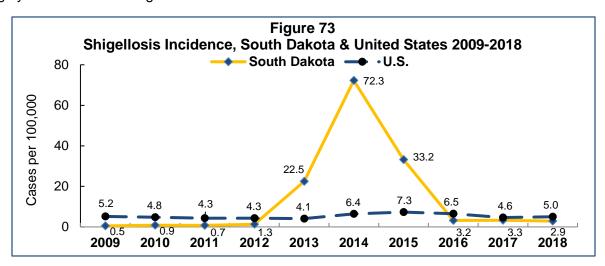
Figure 72
Incidence of Salmonellosis by County of Residence: South Dakota, 2018
(cases per 100,000)



Shigellosis

Shigellosis is an intestinal infection causing diarrhea, fever, nausea, vomiting, and abdominal cramps. Complications, such as severe dehydration or seizures, may occur, especially among young children. *Shigella* bacteria are transmitted by the fecal-oral route (human feces). Following exposure, illness usually occurs within one to four days. Transmission is typically person-to-person within families, child day care centers, and adult residential living situations. Food may be contaminated by people not washing their hands properly.

In 2018, there were 26 cases of shigellosis reported in South Dakota, an 86 percent decrease from the five-year median (median: 190). The median age of cases was 21 years (range: 1 to 69). South Dakota experienced a protracted multi-county outbreak from October 2013 to November 2015, largely in child care settings.



Streptococcus pneumoniae, invasive

Pneumococcal disease is an infection caused by the bacteria *Streptococcus pneumoniae*, also referred to as pneumococcus. Invasive *Streptococcus pneumoniae* can cause many types of illnesses, including ear infections and meningitis. There are vaccines to prevent pneumococcal disease in children and adults. In 2018, 106 cases of invasive pneumococcal disease were reported in South Dakota.

Syphilis (primary, secondary, early non-primary non-secondary, and congenital)

Syphilis is a sexually transmitted disease that can cause long-term complications if not treated promptly and correctly. Symptoms in adults are divided into stages: primary, secondary, early latent and late latent syphilis. The primary, secondary and early latent stages are infectious to others. Syphilis is spread by direct contact with a syphilis sore during vaginal, anal or oral sex. Sores can be found on the penis, vagina, rectum, or on the lips and in the mouth. Syphilis can also be spread from an infected mother to her unborn baby, i.e., congenital syphilis.

In South Dakota, there were 50 cases of early syphilis (primary, secondary, and early non-primary non-secondary) and one congenital syphilis cases reported in 2018. Three counties (Minnehaha, Jackson, and Pennington) accounted for 66 percent of the state's cases.

Tuberculosis

Tuberculosis (TB) is caused by the *Mycobacterium tuberculosis* bacteria. *M. tuberculosis* usually infects the lungs, but can attack any part of the body such as the kidney, spine, and brain. If not treated properly, TB disease can be fatal. Tuberculosis is spread through the air from one person to another when an infectious person coughs, sneezes, speaks, talks or sings.

There were 12 cases of TB reported in South Dakota in 2018. The median age of cases was 57 years (range: 16 to 94). American Indians have historically reported the highest percentage of TB cases by race, however, in 2018 they contributed 33 percent, with white and black cases each contributing 33 percent of cases. In addition, 33 percent of the TB cases were foreign-born.

Tularemia

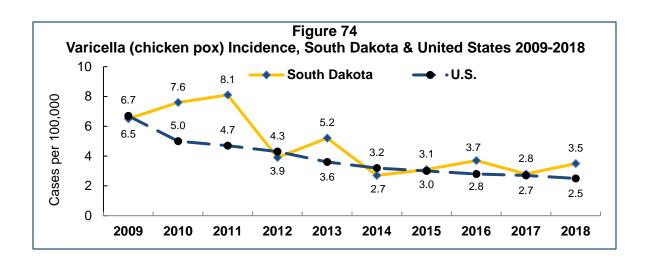
Tularemia is a bacterial disease caused by *Francisella tularensis* and is typically found in rodents, but can infect insects as well. Infection can occur from a tick or deerfly bite, handling sick or dead animals, eating contaminated food or inhaling airborne organisms. Depending on how a person is infected, symptoms can range from skin ulcers, inflamed eyes, sore throat and diarrhea to fever, chills, headache and muscle aches. There are six main clinical forms of disease: ulceroglandular, glandular, pneumonic, oropharyngeal, oculoglandular, and typhoidal. If left untreated tularemia may be fatal.

There were nine cases of tularemia reported in South Dakota in 2018 (3 ulceroglandular, 3 pneumonic, 2 typhoidal, and 1 glandular). The median age of cases was 62 years old (range: 3 to 82) and 56 percent were female.

Varicella (chicken pox)

Varicella (chicken pox) is a highly contagious disease consisting of a blistery rash, itching and fever caused by varicella-zoster virus. Chicken pox can be a serious disease, especially in babies and people with weakened immune systems. Varicella is spread through the air by the cough or sneeze of an infected person. It can also be spread by touching or breathing in the virus particles that come from chicken pox blisters. The best way to prevent chicken pox is to get the varicella vaccine. Varicella vaccination is mandated for school entry in South Dakota.

In 2018, 31 cases of chicken pox were reported in South Dakota with 74 percent of cases being unvaccinated. The median age was one year old (range: 0 to 36).

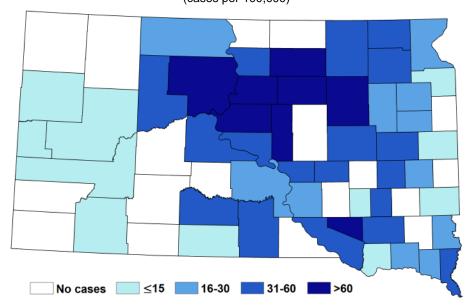


West Nile virus (WNV)

West Nile disease is a viral mosquito-borne illness that emerged in South Dakota in 2002. Less than 1 percent of people who are infected with WNV develop a serious neurologic illness such as encephalitis (infection of the brain) or meningitis (infection of the spinal cord). The symptoms of neurologic illness can include headache, high fever, neck stiffness, disorientation, coma, tremors, seizures, or paralysis. Recovery from neuroinvasive West Nile disease may take several weeks or months. Some of the neurologic effects may be permanent. The death rate for WNV neurologic disease is about 10 percent. About 20 percent of WNV infected people develop fever with other symptoms such as headache, body aches, joint pains, vomiting, diarrhea, or rash. Most people with this type of West Nile virus disease recover completely, but fatigue and weakness can last for weeks or months.

In South Dakota, 169 human cases of WNV disease (47 neuroinvasive and 122 non-neuroinvasive) were reported in 2018. The overall incidence of WNV was 19.2 cases per 100,000 population. Sixty (36%) WNV cases were hospitalized, and there were four deaths. Additionally, 19 persons were identified to have WNV infection through blood donation screening.

Figure 75
Incidence of Human WNV disease by County of Residence: South Dakota, 2018
(cases per 100,000)



Other Infectious Diseases

Other infectious diseases reported in South Dakota during 2018 include: 30 cases each of cyclosporiasis and invasive *Haemophilus influenzae* non-type b, 14 cases of spotted fever rickettsiosis, 12 cases of Q fever, 9 cases each of malaria and vibriosis, 3 cases each of coccidioidomycosis and ehrlichiosis, and 1 case each of anaplasmosis, dengue, listeriosis, and toxic shock syndrome.