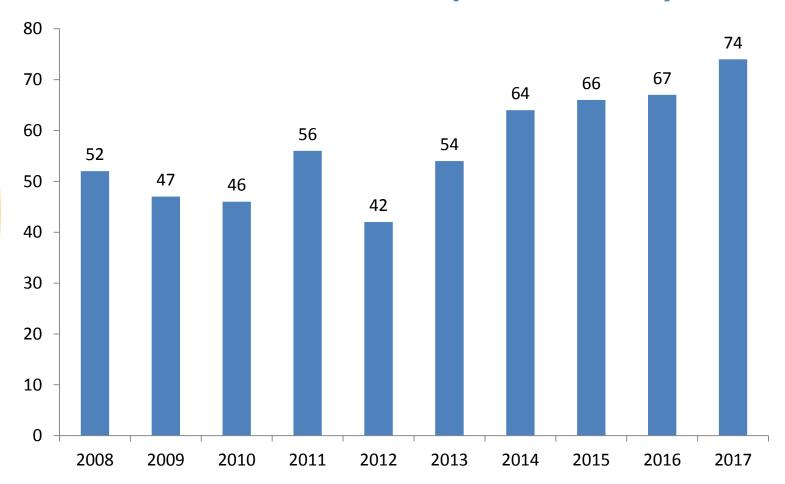


## Drug Related Deaths in South Dakota





### Number of Drug Associated Deaths, South Dakota (2008-2017)

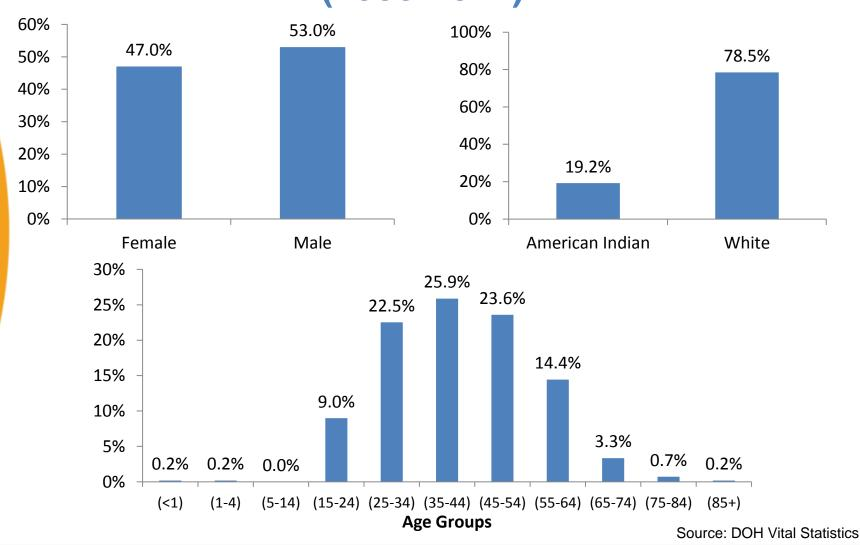


Note: drug associated deaths include deaths where drugs were reported as underlying cause

Source: DOH Vital Statistics



### Drug Associated Deaths, South Dakota (2008-2017)

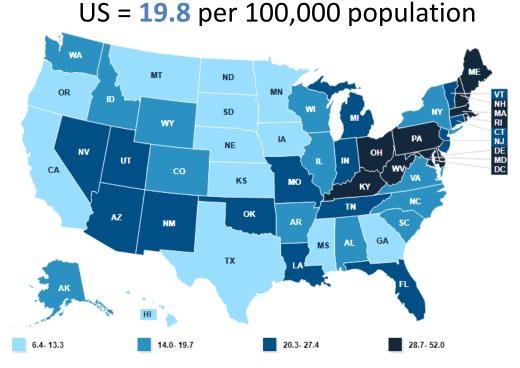




#### **Drug Overdose Death Rates**

2<sup>nd</sup> lowest age-adjusted rate of drug overdose deaths in 2016

SD = 8.4 per 100,000 population



Source: KFF Henry J Kaiser Family Foundation

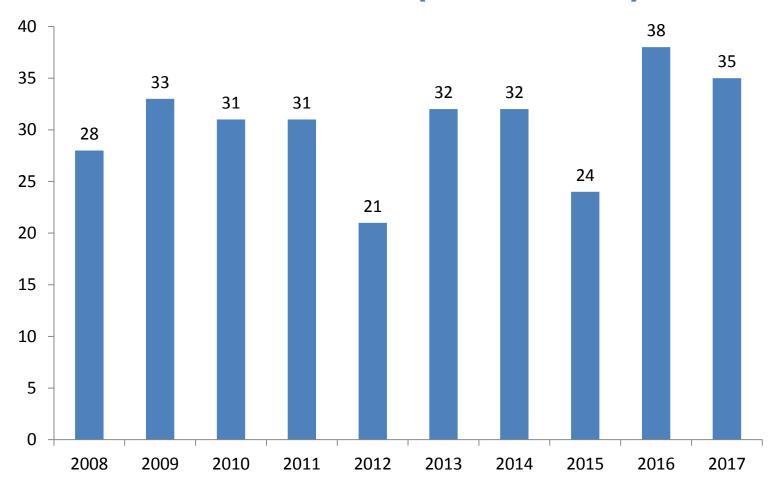
https://www.kff.org/other/state-indicator/opioid-overdose-death-rates/?activeTab=map&currentTimeframe=0&selectedDistributions=all-drug-overdose-death-rate-age-adjusted&sortModel=%7B%22colId%22:%22Location%22.%22sort%22:%22asc%22%7D

## Opioid Related Deaths in South Dakota





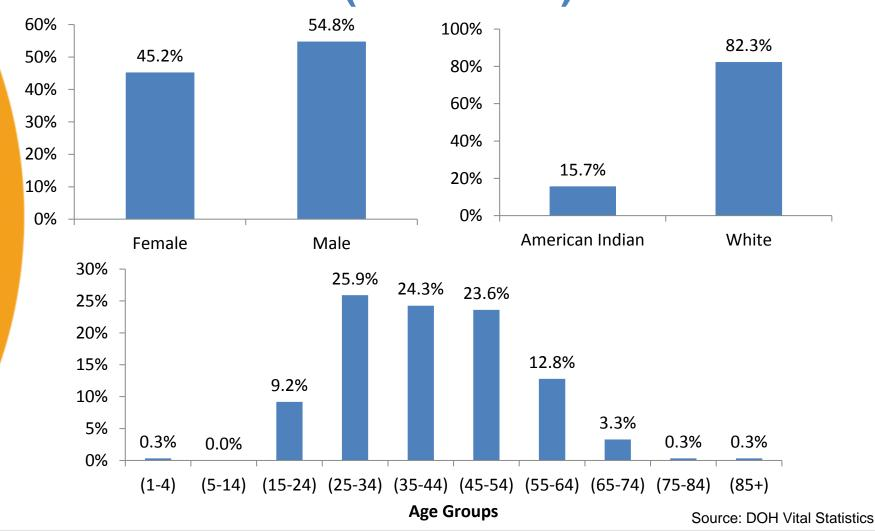
#### Number of Opioid Related Deaths, South Dakota (2008-2017)



Note: opioid related deaths include deaths where opioids were reported as a contributing or underlying cause Source: DOH Vital Statistics



## Opioid Related Deaths, South Dakota (2008-2017)



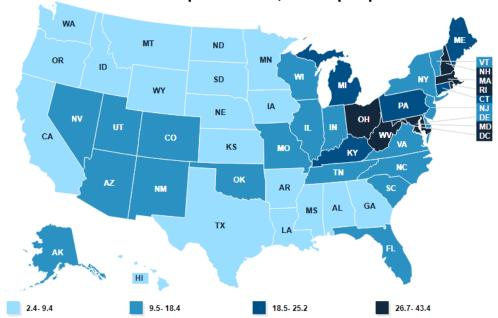


### **Opioid Overdose Death Rates**

5<sup>th</sup> lowest age-adjusted rate of opioid overdose deaths in 2016

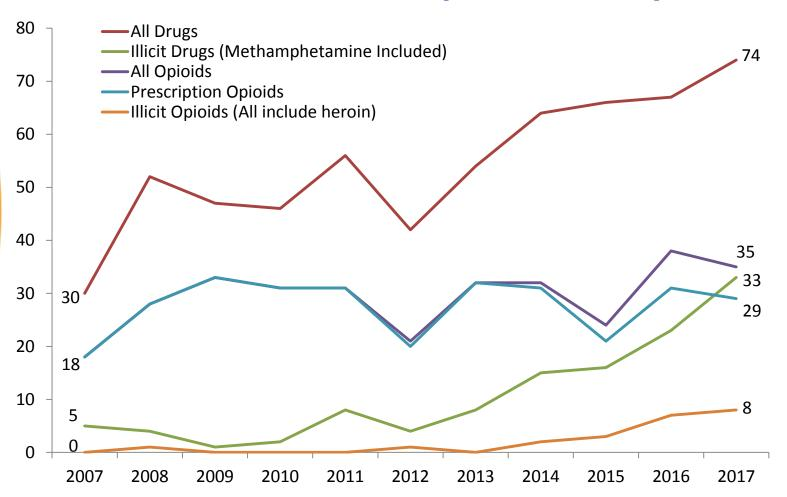
SD = **5.0** per 100,000 population

US = 13.3 per 100,000 population



Source: KFF Henry J Kaiser Family Foundation

### Drug Associated Deaths by Drug Type, South Dakota (2008-2017)



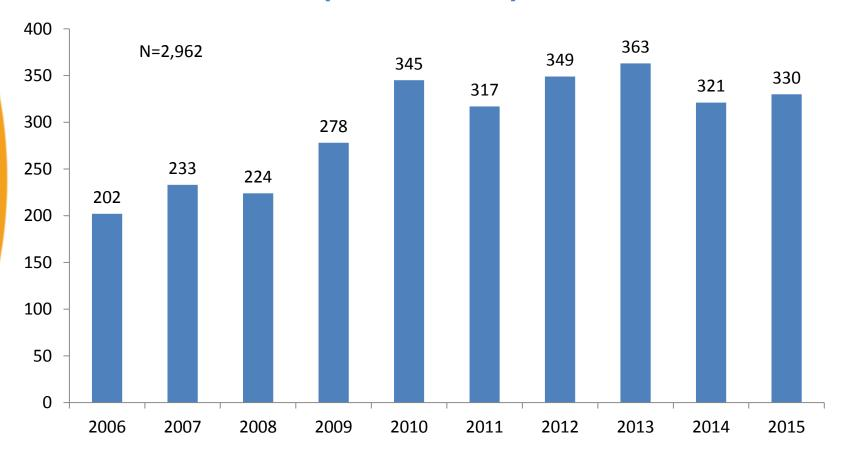
Source: DOH Vital Statistics

### **Hospital Discharge Data**



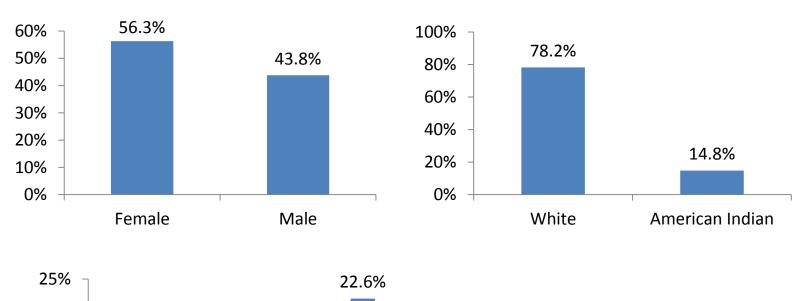


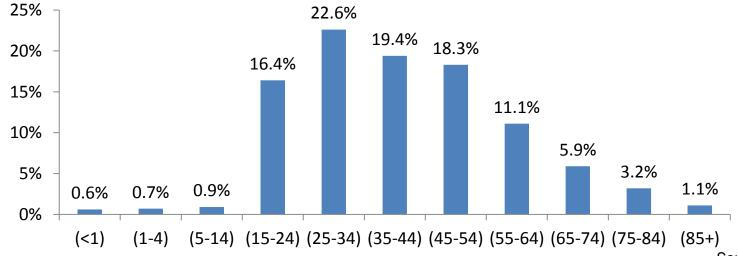
# Hospitalizations Attributable To or Associated with Drugs, South Dakota (2006-2015)





### Hospitalizations Attributable To or Associated with Drugs, South Dakota (2006-2015)





Source: SDAHO